



Portfolio IPL 2023/1 TP





Update Lead Glass

17710



Quality Products – Made in Germany



Tradition & Innovation

COMPANY HISTORY

The manufacturing and trading company HÄNEL was founded in 1921. The young company devoted itself to creating solutions for employee protection in high-risk working environments. Even then, the family-held company strived to create a model of today's corporate philosophy: the customer is the focal point and the customer's satisfaction is top priority.

The large-scale production of radiation and welding protection products came to the international market in the 1930s and HÄNEL became an international leader with its MAVIG products. In 1983, MAVIG created the foundation of the company's future with its new factory facility in Munich's Moosfeld commercial park. The modern production and administration facilities were extended to over 5,000 m², offering adequate space for further development and innovation.

The complete identification of company and product finally came about in 1999 by changing the name of the company from Hänel GmbH to MAVIG GmbH.



THE FUTURE

For over 100 years, MAVIG has been successful worldwide as an independent innovator and manufacturer. MAVIG medical products stand for quality and dependability and meet the highest of international standards – Innovative solutions for medical technology, manufactured with state-of-the-art equipment and processes at the company's Munich manufacturing site in Germany.

It is both our assurance and incentive that we devote our energy and expertise to further develop and market high-quality, customer-orientated solutions.

QUALITY MANAGEMENT AND CERTIFICATION – 100% QUALITY IN THE FIELD OF WORKPLACE SAFETY

MAVIG complies with the applicable European Standards:

- ISO 13485 (Quality management system for medical devices)
- EU) 2017/745 (MDR Medical Device Regulation for medical devices)
- EU) 2016/425 (PPE regulation)
- ISO 14971 (Risk management system)
- IEC 60601 (Technical standards for the safety and essential performance of medical electrical equipment)
- 2006/42/EC (Machinery Directive)

MAVIG® and Portegra® are registered trademarks of MAVIG GmbH.

General Notes

All sales transactions are done in EURO. Unless otherwise stated, prices of goods include packing and are FCA MAVIG, Munich (Incoterms 2020). In order to protect the interest of the purchaser, we recommend to obtain insurance to cover against loss, damage, and/or theft of goods in transit.

PRICES

Prices are subject to change without notice and do not include value added tax. Services relating to preparation for installation, assembly, instruction or other services are not included in the offer.

ORDERS AND INQUIRIES

Please send an e-mail to: Alternatively to: Or send us a fax:	Your customer servic info@mavig.com +49 (0) 89 / 420 96 -	•
Our team will be happy to advise you personally:	Monday - Thursday Friday	8.00 a.m. to 4.30 p.m. (CET) 8.00 a.m. to 1.00 p.m. (CET)
Using the following phone number:	+49 (0) 89 / 420 96 -	0
Please send orders by post to our address:	MAVIG GmbH attn: Sales Stahlgruberring 5 81829 Munich, German	ny



Please let us know if you intend to send multiple orders by fax or post. This will prevent double deliveries. You will receive an order confirmation from us for each order. Please check these again carefully to avoid wrong deliveries or missing quantities.

DELIVERY SERVICE

Please understand that it is not logistically possible for us to collect and consolidate individual orders. On request, transport insurance can be issued for a cost. If an order is urgent, please let us know by telephone to ensure the fastest possible processing. Your order will then be shipped by express service. However, additional shipping costs will be charged.

RETURN

A credit note or an exchange is only permitted with return of the goods in a perfect, unused condition, as well as in the original packaging within 14 days following delivery. Goods manufactured to order and/or goods that we have declared are excluded from the right to exchange cannot be credited or exchanged. The return of goods will only be accepted in exceptional cases after prior approval by us and with a completed return form and proof of decontamination. Please contact us by telephone or in writing before returning any goods. Please also take into account the separate notes under "Return of goods". If goods, for which we are not responsible for are returned, a processing fee of 20% of the gross value of the goods, with a minimum of EUR 10.00 per item, will be charged to cover the internal expenses incurred.

RETURN OF GOODS

We kindly ask you to notify MAVIG in advance **by telephone or in writing** before returning any goods. You will then receive the **documents for your service request**, containing a manual with barcode for returning goods and a form for the decontamination verification.

IMPORTANT NOTE: It is mandatory that the **barcode address label** and the completely **filled-in decontamination certificate** are attached on the outside of the return parcel, clearly visible. Only if both documents are included MAVIG can accept the return shipment. MAVIG is legally obliged to refuse acceptance of the consignment or return the goods to you at your expense.

INFORMATION FOR OUR CUSTOMERS FROM THE HOSPITAL & BRANCH SECTOR

Please note that the prices in this list are recommended gross prices with no obligation on the part of MAVIG as the manufacturer. Order processing takes place exclusively via industry or dealers.

Our general terms and conditions apply. We reserve the right to make technical changes to our products or the content of the catalogue.



Table of Contents

	Company Profile – Tradition & Innovation	3
	General Information (Excerpt from Terms and Conditions) Table of Contents	4 5
	Table of Contents	5
PT2	Portegra2 [®] System	6-23
	Portegra2 System Overview	6-8
	Ceiling Tracks	9
тѕ	Ceiling Track Columns with Carriage Stationary Columns	9-10 10
15	TriPin Stationary Columns	10
	Wall and Ceiling Mounting	11
от	Radiation Protective Shields with Portegra2 Suspension Arm	12-14
	Reusable Radiation Protective Shield Covers	15
GD	Monitor Suspension (Portegra2)	16
LE	Sets for Portegra2i with Monitor Suspension	17
	Overview of LED Lights Lights with Portegra2 Suspension Arm	18-19 20-21
	LED light YLED-1F at Acrobat [®] Swing system	20 21
	Portegra2 Suspension Arms (Extension / Spring Arms)	23
_		
HZA	Hybrid Central Axis System	24-27
GD	Monitor Suspension Systems	28-38
	Overview of Monitor Suspension Systems	30-31
GD	Models GD60 and GD60dual	32-35
	Model GD50 Family	36-37
	Models GD42 and GD40	38
MD	Mobile Device Supports	38-39
	Model MD71 (Monitor Trolley)	38
MD	Model MD-69 (Mobile Accessory Trolley)	39
	Model MD73 (Mobile Device Cart)	39
UT	Lower Body Protection Systems	40-49
	Model UT70	42-43
	Models UT603x	44
UT	Model UT69	45
01	Model UT20 (UT58 00	46
	Models UT30 / UT58-99 Model UT5001	47 48
	Models UT6010 and UT6020	49
_		
WD	Mobile Protective Shields	50-55
	Models WD261 / WD261-S	50
WD	Models WD257 and WD302 / WD304 Models WD204 and WD504	51 52-53
	Models WD204 and WD304 Models WD300 and WD306	52-53 54
	Models WD260 and WD258	55
DGS	Radiation Protective Glass / Windows	56-57
	Radiation Protective Lead Glass	го
GR	Radiation Protective Lead Glass	58

OT GD LE HZA MD UT WD VH

PORTEGRA2

Portegra2[®] – A Modular System for Numerous Applications

MANG

0

•

Components can be assembled in the manner of a modular system and can be tailored to your individual requirements. Of course, we are always happy to assist you with advice, should you have any questions regarding the various possible combinations.

PORTEGRA



Portegra2 Suspension Arm is a combination of extension and spring arm Page 23

Lights Including Suspension Arm

Pages 18-21















6

MANG



Track Mounted or





TS20311, -21

TS15011, -21, -31

Page 9

Pages 12-13

Ceiling Tracks and Accessories and Cable Spooler (optional)

Page 9

Ceiling Mounted





Optional Mounting Elements



Pages 10-11



TS1501, -02, -03

Ceiling Track Columns

MAVIG Portegra2 columns are equipped with one or two electrical pins for a direct connection to a light. An electrical pin is represented in this catalogue with a white flash of lightning with an orange background.

Radiation Protective Shields Including Suspension Arm



TS2031, -32





OT50011







Monitor and Device Holders

Stationary Columns



(Individual products / solutions upon request.)

Page 16



A Global Standard for Secure Equipment Support and X-Ray Protection Systems – Portegra2[®]





For many years, MAVIG has been the first choice for medical practices and hospitals for ceiling support and radiation protection systems.

The stable Portegra2 systems from MAVIG don't just have impressive quality – they are also optimally designed for everyday use in clinics or radiological practices.

Maximum safety and maximum flexibility are their distinguishing features.



PATENTED by MAVIG

- Ceiling anchor
- Brake mechanism for track-guided systems
- MAVIG Portegra2 spring arm
- Internal safety spring
- Predetermined breaking point with safety steel cable
- Secondary pin lock for rollback safety

OTHER SAFETY FEATURES

- Maximum load capacity of up to 18 kg (39.7 lbs) for each suspension arm (dependent on length)
- The steel extension / spring arm ensures high stability even with collisions
- UL listing (IEC 60601-1, Edition 2, 3, and 3.1)
- User-friendly, smooth-edged design
- Allows for different load levels
- Easy spring arm tension adjustment
- Life-cycle tested



CEILING TRACKS AND ACCESSORIES

MAVIG, such as radiation protective shields, lights, injector holders



Adjustable cross-struts simplify the system installation

(Standard track lengths of 2.5 m (98 in) and 4.0 m (157 in), other lengths (max. 5.0 m) possible on request)

Article Number	Description		MD
TS1001 TS1002 TS1005	Versatile ceiling track, width 335 mm, length = 2.5 m Versatile ceiling track, width 335 mm, length = 2.5 m, with cable spooler (only for lights) Versatile ceiling track, width 335 mm, length = 4.0 m	ų	UT
TS1005	Versatile ceiling track, width 335 mm, length = 4.0 m, with cable spooler (only for lights)		WD
E-TS10B06 E-TS10B03	Retrofit cable spooler fitting kit (only for lights) for track length = 2.5 m Retrofit cable spooler fitting kit (only for lights) for track length = 4.0 m		
TS10B04 TS10B04/5	Cable holders for the cable track, 3-piece set (recommended for 2.5 m track) Cable holders for the cable track, 5-piece set (recommended for 4.0 m track)		VH
E-7110286	Brake handle extension for Portegra2 columns on carriage, extension by approx. 270 mm		DGS



and monitors.



MAVIG Columns for the Portegra2-System

Solid construction for maximum safety.

Many years of development has led to MAVIG's unique steel columns. The proven construction, sturdy design and numerous tests ensure the highest level of safety available during daily use. The patented brake mechanism is a standard for all support systems with carriage. The brake holds the carriage at a fixed position inside the ceiling track, which provides additional safety during use.

360° Column With Carriage

 360° rotation on the lower pin
 Upper, fixed pin electrical with a 235° rotation

Load capacity at the end of the spring arm is max. 18 kg for each pin (depending on length)

Twin Column With Carriage

- One electrical pin and one standard pin at the same height
- Both pins offer a 235° rotation

Load capacity at the end of the spring arm is max. 18 kg for each pin (depending on length)

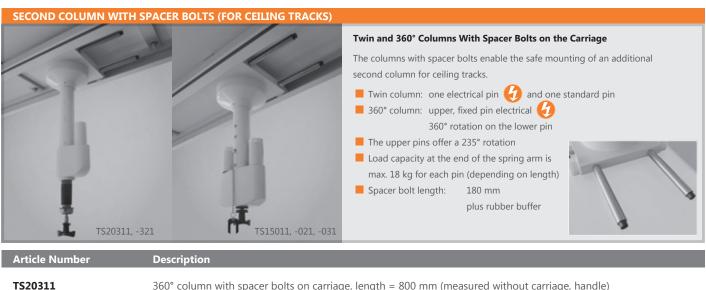
Article Number

Description

TS2031	360° column with carriage, length = 800 mm (measured without carriage, handle)
TS2032	360° column with carriage, length = 570 mm (measured without carriage, handle)
TS1501	Twin column with carriage, length = 800 mm (measured without carriage, handle)
TS1502	Twin column with carriage, length = 580 mm (measured without carriage, handle)
TS1503	Twin column with carriage, length = 460 mm (measured without carriage, handle)

Special lengths upon request

360° column with carriage: minimum length = 530 mm Twin column with carriage: minimum length = 420 mm HZA



TS20311	360° column with spacer bolts on carriage, length = 800 mm (measured without carriage, handle)
TS20321	360° column with spacer bolts on carriage, length = 570 mm (measured without carriage, handle)
TS15011	Twin column with spacer bolts on carriage, length = 800 mm (measured without carriage, handle)
TS15021	Twin column with spacer bolts on carriage, length = 580 mm (measured without carriage, handle)
TS15031	Twin column with spacer bolts on carriage, length = 460 mm (measured without carriage, handle)

STATIONARY COLUMNS



MAVIG Columns for the Portegra2 system

Solid construction for maximum safety.

Many years of development has led to MAVIG's unique steel columns. The proven construction, sturdy design and numerous tests ensure the highest level of safety available during daily use. The patented MAVIG ceiling anchors offer additional safety. If the ceiling pin is unintentionally loosened, the system will not fall down.



Stationary 360° Column

- 360° rotation on the lower pin
 Upper, fixed pin electrical (2),
- with 235° rotation possible
- Load capacity at the end of the spring arm is max. 18 kg for each pin (depending on length)



Stationary Twin Column

- One electrical pin and one standard pin at the same height
- Both pins allow a 235° rotation
- Load capacity at the end of the spring arm is max. 18 kg for each pin (depending on length)
- An additional electrical pin can be made upon request

Article Number	Description
TS2020	Stationary 360° column, length = 1000 mm
TS2021	Stationary 360° column, length = 850 mm
TS2022	Stationary 360° column, length = 650 mm
TS2023	Stationary 360° column, length = 580 mm
TS2001	Stationary Twin column, length = 1000 mm
TS2002	Stationary Twin column, length = 850 mm
TS2003	Stationary Twin column, length = 580 mm
TS2004	Stationary Twin column, length = 650 mm
TS2005	Stationary Twin column, length = 460 mm
E-TS20B05	Electrical insulation kit for all stationary columns
Special lengths upon	request 360° stationary column: minimum length = 530 mm

Twin stationary column: minimum length = 420 mm



TRIPIN COLUMN FOR STATIONARY MOUNTING



MAVIG TriPin Columns for the Portegra2 system

The innovative TriPin ceiling column series expands on Portegra2's successful slim design and flexibility. It provides a way to mount three devices to a column so as to save space. The 360° column also offers a high level of security and positioning flexibility.

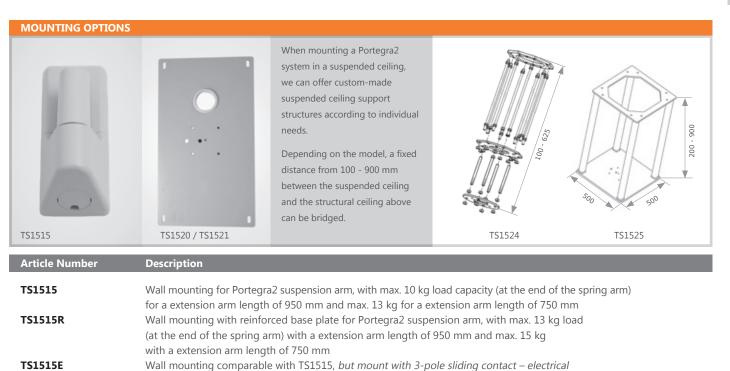
TriPin Stationary Column

- Three pins
- Both upper pins offer a 235° rotation; the lower pin has a 360° rotation
- 2 electrical pins: 3-pole sliding contacts
- Load capacity at the end of the spring arm is max. 18 kg for each pin (depending on length)
- Different lengths to match room height
- Compatible with existing Portegra2 mounting plates and suspension arms
- Includes steel cable safeguard

MAVIG TriPin columns are equipped as standard with two electrical pins for stationary installations.

Article Number	Description	
TS2320	Stationary TriPin column, length = 1000 mm	V
TS2321 TS2322	Stationary TriPin column, length = 850 mm Stationary TriPin column, length = 580 mm	D
Special lengths on request	Stationary TriPin column: minimum length = 530 mm Ceiling column lengths are measured from the top of the mounting flange	G

to the bottom of the column structure.



HZA

MD

UΤ

Scattered Radiation Protection

While Sitting, For the Face & Thyroid Gland



INNOVATIVE RADIATION PROTECTION OT81/OT91

- Effective radiation protection for the head of the operator
- Optimized for procedures carried out in the lithotomy position
- Substantial reduction in the exposure to scattered radiation, especially for the eye lens
- A perfectly shaped radiation protective shield made of highly transparent lead acrylic
- Compatible to previously installed Portegra2 ceiling suspensions
- Specially designed, sterile disposable covers for the lower third of the shield for a perfect fit and clear view



Easy and Simple Operation for Safe Radiation Protection

The lead acrylic radiation protective shields have a lead equivalent of 0.50 mm Pb. The high transmittance of our shields ensures the best visibility, offering extremely low risk of injury for staff and patients thanks to the rounded corners and edges, as well as the shatter-proof material. In an emergency, the shield can be moved out of the way quickly and easily.



Radiation protection sh	shields for Portegra2 are available with different extension arm lengths: Extension arm length 750 mm (Standard) Extension arm length 950 mm	
Article Number	Description	
DT50001	Transparent lead acrylic shield (OT25B05) with body-shaped cut-out for better positioning above the patient, centrally guided, with detachable and height-adjustable handle, weight: 9.8 kg Shield dimensions 600 x 760 mm (W x H), lead equivalent of 0.50 mm Pb, connecting element 800 mm, including non-electrical, preset Portegra2 suspension arm (OT50U010) Lengths: extension arm 750 mm / spring arm 910 mm	
ОТ90001	Transparent lead acrylic shield (OT25B05) comparable with OT50001, weight: 9.8 kg, but with extension arm of length 950 mm	
OT50001I	Transparent lead acrylic shield (OT25B05I) comparable with OT50001, weight: 9.8 kg, but inverse (I) / mirrored shield: body-shaped cut-out on the left	- F
The connecting ele	ement (standard lenght 800 mm) is for the OT50/OT90 models also with a length of 500 mm or 600 mm available.	
STEA-OT5	50 sterile disposable covers for complete shield: OT50001, OT50001V60, OT50001I	-
OT50002	Transparent lead acrylic shield (OT25B08), centrally guided, with detachable and height-adjustable handle, weight: 6.5 kg Shield dimensions: 500 x 390 mm (W x H), lead equivalent of 0.50 mm Pb, connecting element 800 mm Including non-electrical, preset Portegra2 suspension arm (OT50U020) Lengths: extension arm 750 mm / spring arm 910 mm	L V
ОТ50003	Transparent lead acrylic shield (OT40B04) with body-shaped cut-out for better positioning above the patient, laterally guided, weight: 10.8 kg Shield dimensions: 760 x 600 mm (W x H), lead equivalent of 0.50 mm Pb Including non-electrical, preset Portegra2 suspension arm (OT50U030) Lengths: extension arm 750 mm / spring arm 910 mm	
OT50011	Transparent lead acrylic shield (OT25B22) with flexible lead rubber panels in hygienic PVC cover, centrally guided, with detachable and height-adjustable handle, weight: 8.7 kg Shield dimensions: 500 x 390 mm (W x H), lead equivalent of 0.50 mm Pb, connecting element 800 mm Including non-electrical, preset Portegra2 suspension arm (OT50U050) Lengths: extension arm 750 mm / spring arm 910 mm	0
OT54001	Transparent lead acrylic shield (OT54B01) with special body-shaped cut-out and radiation protection panels (standard lead) for applications with radial and femoral artery access, centrally guided, with removable and height-adjustable handle, plus box with 50 sterile disposable covers (STEA-OT4), weight: 15.0 kg Shield dimensions: 780 x 900 mm (W x H), lead equivalent of 0.50 mm Pb, connecting element 700 mm Including non-electrical, preset Portegra2 suspension arm (OT60U030) Lengths: extension arm 750 mm / spring arm 910 mm	-
OT54001I	Transparent lead acrylic shield (OT54B01I) comparable with OT54001, weight: 15.0 kg,	-
OT94001	but inverse (I) / mirrored shield: body-shaped cut-out on the left Transparent lead acrylic shield (OT54B01) comparable with OT54001, weight: 15.0 kg,	
OT94001I	but extension arm of length 950 mm Transparent lead acrylic shield (OT54B01I) comparable with OT94001, weight: 15.0 kg, but inverse (I) / mirrored shield: body-shaped cut-out on the left	
STEA-OT4	50 sterile disposable covers for complete shield: OT54001, OT94001, OT54001I, OT94001I	_
OT80001	Transparent lead acrylic sheet (OT40B01) with flexible lead rubber panels in hygienic PVC cover, laterally guided, weight: 6.4 kg Shield dimensions: 400 x 300 mm (W x H), lead equivalent of 0.50 mm Pb Including non-electrical, preset Portegra2 suspension arm (OT50U040) Lengths: extension arm 750 mm / spring arm 910 mm	-
OT80002	Transparent lead acrylic shield (OT40B02) with flexible lead rubber panels in hygienic PVC cover, laterally guided, weight: 8.9 kg Shield dimensions: 500 x 380 mm (W x H), lead equivalent of 0.50 mm Pb Including non-electrical, preset Portegra2 suspension arm (OT60U010) Lengths: extension arm 750 mm / spring arm 910 mm	-
OT80003	Transparent lead acrylic shield (OT40B03) with flexible lead rubber panels in hygienic PVC cover, laterally guided, weight: 11.5 kg Shield dimensions: 760 x 350 mm (W x H), lead equivalent of 0.50 mm Pb Including non-electrical, preset Portegra2 suspension arm (OT50U010) Lengths: extension arm 750 mm / spring arm 910 mm	-

RADIATION PROTECTION FOR FACE AND THYROID GLAND INCLUDING PORTEGRA2 SUSPENSION ARM



Effective radiation protection must take particular specificities into account, for example during examinations in the lithotomy position. The special developed design is excellently suited to application situations where there is very limited space and the examiner must be in close proximity to the patient.

- Effective radiation protection for the examiner's skull and thyroid gland
- Optimised for examinations with limited space, close to the patient
- Drasticly reduces the scattered radiation exposure of the eye lens
- Shape-optimised radiation protection shield made of high-transparency lead acrylic
- Complete compatibility with our proven Portegra2 cover system
- Suitable disposable sterile covers for the lower third of the protection shield

Radiation protective shields for Portegra2 are available with different extension arm lengths:

Extension arm length 750 mm (Standard) Extension arm length 950 mm

Article Number	Description
OT81001	Transparent lead acrylic shield (OT40B05), e.g. for urological procedures in the lithotomy position, centrally guided, plus a box with 50 sterile disposable covers (STEA-OT6) Shield dimensions: 280 x 420 mm (W x H), lead equivalent 0.50 mm Pb, weight: 4.8 kg Including non-electrical, preset Portegra2 suspension arm (OT50U020), Lengths: extension arm 750 mm / spring arm 910 mm,
ОТ91001	Transparent lead acrylic shield (OT40B05) comparable with OT81001, weight: 4.8 kg, but extension arm length 950 mm
STEA-OT6	Box with 50 sterile disposable covers for shields: OT81001, OT91001



REUSABLE RADIATIO	The minimised size of our economic, reusable covers ensures constant excellent protection for the examiner and maximum comfort for the patient. Special attention has also been given to their corresponding purpose of use, such as the special sect cut-out of the femoral cover for femoral artery puncture or without a section/cut-out for radial artery puncture. At the same	
	time, the unique cut of the covers (drapes) prevents their protrinto the area to be imaged when angled. For safe storage, we recommend our wall system AW412 for up to two radiation protection drapes. AW412 Sterile disposable covers can be placed above the sterile patient	
ST-FS5AMM for femoral	Cover. They ensure fast placement and easy removal in an emergency situation, as well as continuous position monitoring	
Article Number	Description	
ST-FS5AMM	Radiation protective cover (drape) with section/cut-out for access via the femoral artery, 0.50 mm Pb Includes 50 sterile disposable covers (STEA-FSAM)	
ST-RZ5AMM	Radiation protective cover (drape) for access via the radial artery, 0.50 mm Pb Includes 50 sterile disposable covers (STEA-RZAM)	
STEA-FSAM STEA-RZAM	50 sterile disposable covers for radiation protection cover ST-FS5AMM 50 sterile disposable covers for radiation protection cover ST-RZ5AMM	_
AW412	Wall system with the mounting capacity to hold up to two radiation protection drapes	_

GD4220-XL GD4220-V

MONITOR SUSPENS	ION, COMPATIBLE WITH THE PORTEGRA2 SYSTEM
GD4220	GD4210 GD4210 GD4220-V GD420-V GD420-V CD420-V GD420-V CD420-V GD420-V CD420-V CD420-V
Article Number	Description (see also overview monitor holder at page 30)
GD4210 GD4210-L GD4210-XL	Single monitor support* for one monitor up to 19", VESA adapter 75/100 mm Single monitor support* for one monitor up to 21"/24", VESA adapter 75/100 mm Single monitor support* for one monitor up to 27", VESA adapter 75/100 mm
GD4220 GD4220-L	Dual monitor support* for monitors up to 19", VESA adapter 100 mm, horizontal arrangement Dual monitor support* for monitors up to 21"/24", VESA adapter 100 mm, horizontal arrangement

Dual monitor support* for monitors up to 24"/26", VESA adapter 100 mm, horizontal arrangement

Dual monitor support* for monitors up to 19"/24", VESA adapter 100 mm, vertical arrangement * Monitor support without extension / spring arm, cabling and monitors.

PLEASE NOTE: A monitor data sheet, which includes housing outer dimensions, VESA format and positioning as well as weight without stand and with cable is required for correct selection of the suspension arm.



PLEASE NOTE: A monitor data sheet, which includes housing outer dimensions, VESA format and positioning as well as weight without stand and with cable is required for correct selection of the suspension arm.



		The innovative and versatile solution for	r internally cabled ceiling suspension systems
		Growing changes in interventional medicin are increasing the need for internal cabling	ne, such as hybrid rooms or stricter hygienic requirements, g.
	GD4210i	support system to enable the concealment shields, lights and monitors can now be co An internal CAT 7 data cable transmits the	VIG has further developed its well-known Portegra2 ceiling t of data- / image cables internally. Radiation protection ombined in one system – without external cable routing. signal through the system and must be combined with h your monitor or device (e.g. DVI, VGA or others).
GD4220			
	TriPin Column Set (stationary system)		0), a stationary TriPin column with a length mm, a Portegra2i extension arm in lengths a length of 910 mm and a GD42 monitor
4	Suitable for most r	nonitors up to 24" / 26". Internal cabling is	s ensured by CAT 7 data and power cables.
Article Number	Portegra2i Column / Length	Extension Arm Length	Monitor Support
T2ITP71 T2ITP72	TriPin / 1000, 850 or 580 mm TriPin / 1000, 850 or 580 mm	750 mm 750 mm	GD4210i for one monitor GD4220i for two monitors
T2ITP91 T2ITP92	TriPin / 1000, 850 or 580 mm TriPin / 1000, 850 or 580 mm	950 mm 950 mm	GD4210i for one monitor GD4220i for two monitors
h	360° Column Set (stationary system)		ors.
I	Suitable for most r	monitors up to 24″ / 26″. Internal cabling is	ensured by CAT 7 data and power cables.
I.			
Article Number	Portegra2i Column / Length	Extension Arm Length	Monitor Support
T 2136071 T2136072		Extension Arm Length	
T2I36071	Portegra2i Column / Length 360° / 1000, 850, 650 or 580 mm	Extension Arm Length 750 mm 750 mm 950 mm	Monitor Support GD4210i for one monitor
T2I36071 T2I36072 T2I36091	Portegra2i Column / Length 360° / 1000, 850, 650 or 580 mm 360° / 1000, 850, 650 or 580 mm	Extension Arm Length n 750 mm n 750 mm n 950 mm of 1000 mm, alternatively 850 mm, 650 mm extension arm in lengths of 750 mm or 95 910 mm and a GD42 monitor support for	Monitor Support GD4210i for one monitor GD4220i for two monitors GD4210i for one monitor GD4220i for two monitors 0), a stationary twin column with a length mm, 580 mm or 460 mm, a Portegra2i 50 mm, a spring arm with a length of 1 or 2 monitors.
T2I36071 T2I36072 T2I36091	Portegra2i Column / Length 360° / 1000, 850, 650 or 580 mm 360° / 1000, 850, 650 or 580 mm	Extension Arm Length n 750 mm n 750 mm n 950 mm of 1000 mm, alternatively 850 mm, 650 mm extension arm in lengths of 750 mm or 95 910 mm and a GD42 monitor support for	Monitor Support GD4210i for one monitor GD4220i for two monitors GD4210i for one monitor GD4220i for two monitors 00, a stationary twin column with a length m, 580 mm or 460 mm, a Portegra2i 50 mm, a spring arm with a length of
T2I36071 T2I36072 T2I36091	Portegra2i Column / Length 360° / 1000, 850, 650 or 580 mm 360° / 1000, 850, 650 or 580 mm	Extension Arm Length n 750 mm n 750 mm n 950 mm of 1000 mm, alternatively 850 mm, 650 mm extension arm in lengths of 750 mm or 95 910 mm and a GD42 monitor support for	Monitor Support GD4210i for one monitor GD4220i for two monitors GD4210i for one monitor GD4220i for two monitors 0), a stationary twin column with a length mm, 580 mm or 460 mm, a Portegra2i 50 mm, a spring arm with a length of 1 or 2 monitors.
T2I36071 T2I36072 T2I36091 T2I36092	Portegra2i Column / Length 360° / 1000, 850, 650 or 580 mm Suitable for most r	Extension Arm Length n 750 mm n 750 mm n 950 mm n 950 mm n 950 mm n 950 mm of 1000 mm, alternatively 850 mm, 650 mm extension arm in lengths of 750 mm or 95 910 mm and a GD42 monitor support for monitors up to 24" / 26". Internal cabling is Extension Arm Length 0 mm 750 mm	Monitor Support GD4210i for one monitor GD4220i for two monitors GD4210i for one monitor GD4220i for two monitors GD4220i for two monitors 20), a stationary twin column with a length am, 580 mm or 460 mm, a Portegra2i 50 mm, a spring arm with a length of 1 or 2 monitors. sensured by CAT 7 data and power cables.

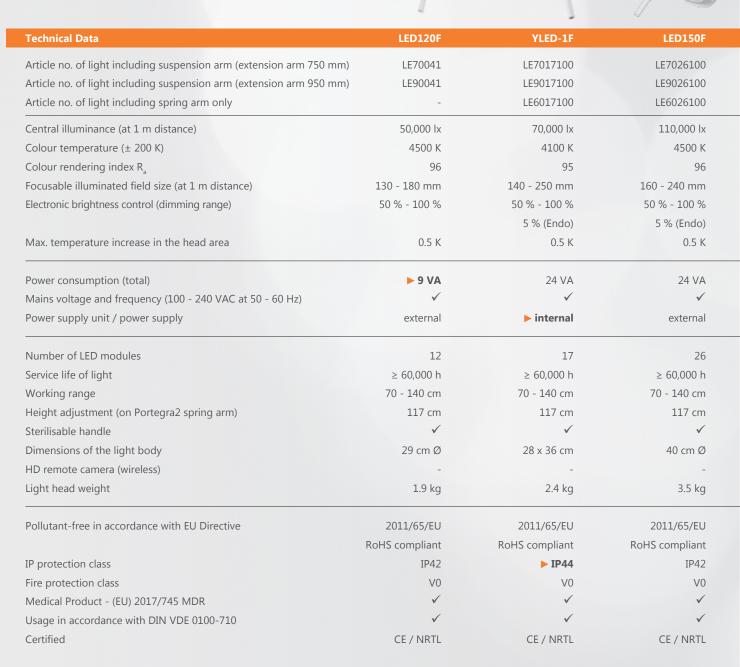
LED LIGHTS Technical Data Overview

The latest generation of lights with LED (Light Emitting Diode) technology makes it easier for users to work and concentrate for long periods without fatigue.

LED lights are designed to make the finest colour changes and structures visible in the wound area, with natural colour rendering, precise illumination of the wound area and easy positioning of the light body.



Web: Lights





ΟΤ GD LE HZA MD UT WD DGS

With a continuous illumination time of at least 60,000 hours, or four and a half years, our LEDs have an enormously long service life and therefore help to protect the environment. LEDs are also insensitive to vibrations. This enables them to be used under the toughest of mechanical stress.





	12			<u> </u>	
	LED6 MC		LED3 SC	LED2 SC	
LE7069111KVS	LE7069111L	LE7069111	LE70072	LE70044	
_	-	-	LE90072	LE90044	
LE6069111KVS	LE6069111L	LE6069111	LE70072FA	LE70044FA	
160,000 lx	160,000 lx	160,000 lx	160,000 lx	115,000 lx	
3750 - 4750 K	3750 - 4750 K	3750 - 4750 K	4500 K	4500 K	
▶ 98	▶ 98	▶ 98	96	96	
180 - 300 mm	180 - 300 mm	180 - 300 mm	160 - 230 mm	160 - 230 mm	
30 % - 100 %	30 % - 100 %	30 % - 100 %	50 % - 100 %	50 % - 100 %	
5 % (Endo)	5 % (Endo)	5 % (Endo)	5 % (Endo)	5 % (Endo)	
0.5 K	0.5 K	0.5 K	0.5 K	0.5 K	
92 VA	87 VA	87 VA	30 VA	26 VA	
\checkmark	\checkmark	\checkmark	\checkmark	\checkmark	
external	external	external	external	external	
66	69	69	28	21	
≥ 60,000 h	≥ 60,000 h	≥ 60,000 h	≥ 60,000 h	≥ 60,000 h	
60 - 150 cm	60 - 150 cm	60 - 150 cm	60 - 150 cm	60 - 150 cm	
117 cm	117 cm	117 cm	117 cm	117 cm	
\checkmark	\checkmark	\checkmark	\checkmark	\checkmark	
58 cm Ø	58 cm Ø	58 cm Ø	57 cm Ø	49 cm Ø	
► optional	-	-	-	-	
16.5 kg (only LED6)	16.2 kg	16.0 kg	15.2 kg	11.5 kg	
2011/65/EU	2011/65/EU	2011/65/EU	2011/65/EU	2011/65/EU	
RoHS compliant	RoHS compliant	RoHS compliant	RoHS compliant	RoHS compliant	
► IP53	► IP54	► IP54	IP42	IP42	
VO	V0	VO	V0	VO	
\checkmark	\checkmark	\checkmark	\checkmark	\checkmark	
\checkmark	\checkmark	\checkmark	\checkmark	\checkmark	
CE / NRTL	CE / NRTL	CE / NRTL	CE / NRTL	CE / NRTL	

*MC Multi Colour Colour temperatures (Kelvin) Single Colour Colour temperature (Kelvin)

*SC

LED LIGHTS

Focused. Efficient. Functional.

- 87 VA power consumption (without camera)
 High central illuminance: 160.000 Lux
 Automated shadow management
 Colour rendering index R_a 98
 Protection class: IP54 / IP53
 - Superior depth illumination
 - ► Wide focus range

LED6 MC Multi-Colour Operation Room LED Light

LE7069111, LE7069111L, LE7069111KVS

The Latest Technology

Our LED lights enable optimal examination and operating conditions thanks to:

- Plastic depth illumination
- Daylight properties with up to 160,000 lux
- \blacktriangleright Reduction of heat radiation to an absolute minimum (< 0.5 K)
- High-contrast colour rendering R_a 98, for the detection of the finest colour nuances in tissues

All lights are NRTL certified and delivered including an appropriate extension arm of 750 or 950 mm in length and a 910 mm long spring arm.



столиций странатор и политически политически и политичес

LIGHTS INCLUDING PORTEGRA2 SUSPENSION ARM



LED lights for Portegra		xtension arm length 750 mm <i>(Standard)</i> xtension arm length 950 mm	тѕ
Article Number	Description	Lux	
LE70041	LED120F, focusable LED examination light with sterilisable handle, including electrical and preset Portegra2 suspension arm (LE70U550):	50,000	ОТ
	extension arm 750 mm / spring arm 910 mm, external power supply u		GD
LE90041	LED120F, comparable with LE70041, but suspension arm (LE90U510): ex		
LE7017100	YLED-1F, focusable LED examination light and small surgical light with handle, including electrical and preset Portegra2 suspension arm (LE7(extension arm 750 mm / spring arm 910 mm, internal power supply u	70U510):	LE
LE9017100	YLED-1F, comparable with LE7017100, but suspension arm (LE90U510):		HZA
LE7026100	LED150F, focusable LED examination light and small surgical light with handle, including electrical and preset Portegra2 suspension arm (LE70	h sterilisable 110,000 70U550):	
LE9026100	extension arm 750 mm / spring arm 910 mm, external power supply u LED150F, comparable with LE7026100, <i>but suspension arm (LE90U510</i>):		MD
LE70044	LED2 SC, single colour LED light for examination and minor surgery, with sterilisable handle, including electrical and preset Portegra2 susp	115,000 pension	UT
LE90044	arm (LE70U626): extension arm 750 mm / spring arm 910 mm, externa LED2 SC, comparable with LE70044, <i>but suspension arm (LE90U620): e</i>		WD
LE70072	LED3 SC, single colour surgical LED light, sterilisable handle, including electrical and preset Portegra2 suspension arm (LE70U620:): extension arm 750 mm / spring arm 910 mm, external power supply u		VH
LE90072	LED3 SC, comparable with LE70072, <i>but suspension arm (LE90U620)</i> : ex		
LE7069111	LED6 MC, multi colour surgical LED light, sterilisable handle, including electrical and preset Portegra2 suspension arm (LE70U628): extension arm 750 mm / spring arm 910 mm, external power supply u	160,000	DGS
LE7069111L	LED6 MC, light comparable with LE7069111, but including a laser pointer (L)	160,000	GR
LE7069111KVS	but including a laser pointer (L) LED6 MC, light comparable with LE7069111, without laser pointer, but including camera preparation (KV) and shad	160,000 dow management (S)	
E-7110081	Replacement / additional sterilisable handle for all MAVIG LED light m	nodels	

LED lights for the Portegra2 system

If you require spare parts for MAVIG LED lights, please contact directly: (Please note: Does not apply to spare parts for the suspension arm.)

Description

The LED 6 MC light (KVS variant) can be used with a camera system available as an optional extra.

HD wireless camera for LE7069111KVS (LED6 MC with camera preparation, see above), 30x optical zoom, 12x digital zoom, resolution 1920 x 1080 pixels, auto-fokus, automatic brightness control, image rotation incl. control unit remote control) for video system

Wall control panel for remote control of one light (only LED6), surface-mounted

Wall control panel for remote control of two lights (only LED6), surface-mounted

Dr. Mach GmbH

Am Brucker Feld 4, 85567 Grafing, GERMANY

 Phone
 +49 (0) 8092 / 20 93-0

 Fax
 +49 (0) 8092 / 20 93-50

 e-Mail
 service@dr-mach.de

LED LIGHT YLED-1F	WITH ACROBAT® SWING SYSTEM
	Light with Acrobat® Swing System
Acrobat [®] Swing Ceiling	 Length ceiling column: 680 mm Height floor stand: 1750 mm 800 mm extension arm (only ceiling system), 720 mm spring arm Spring adjustment (lift): +35° up and -45° down height adjustment (Acrobat Swing spring arm) ca. 123 cm Cable length of floor stand: 3 m US Version floor stand: Connection cable with IEC plug: IEC C13 power socket NEMA 5-15, V-Lock EU version floor stand: Connection cable with IEC plug: IEC C13 with shockproof plug (CEE 7/VII for EU), V-Lock
Article Number	Description
LE5117100	YLED-1F, focusable LED light with sterilisable handle, internal power supply unit and Acrobat [®] Swing ceiling column, including matching Acrobat [®] Swing extension/spring arm
LE5217100 LE5217100-US	YLED-1F, focusable LED light with sterilisable handle, internal power supply unit and Acrobat [®] Swing floor stand (EU), including matching Acrobat [®] Swing spring arm comparable with LE5217100, but US version with NEMA 5-15 US plug (hospital grade UL 817)



		Patented by MAVIG:
		A sophisticated safety collar prevents the separation of the connection joint. The patented, internal safety spring keeps the connection from loosening, allowing for a long
-	5	and trouble-free product life. An internal steel safety cable provides maximum safety
· ·	MAVIG	even after many years of use. The dimensions and angles of movement of the suspension arms ensure that X-ray
-		protection and equipment can be arranged at all times in an optimum manner.
	PORTEGRA	
he MAVIG Portean	a2 Suspension Arms Offer Maximum Safety.	
-	on arms offer maximum flexibility. The extension / spring arm combination ena	ables a variety of movement radiuses and heights
or all situations. Radiati	on protection shields, lights, monitors, injectors and other accessories can be a rm combination offers a large range of different load bearing capacities:	
Long reach capacity	with a extension arm of 750 or 950 mm and spring arm of 910 mm	
	g capacities of the spring arms: 3.5 - 7.0 kg, 7.0 - 12.0 kg, 12.0 - 15.0 kg resp. 1	18.0 kg (depending on length)
Shock-absorbing, pla	astic covers to protect from collision damage	18.0 kg (depending on length)
Shock-absorbing, pla Internal steel safety of		18.0 kg (depending on length)
Shock-absorbing, pla Internal steel safety of Specially designed of ortegra2 suspension a	astic covers to protect from collision damage cable provides safe support even after many years of service	
Shock-absorbing, pla Internal steel safety of Specially designed co	astic covers to protect from collision damage cable provides safe support even after many years of service ollar guarantees a firm connection with the shield	
Shock-absorbing, pla Internal steel safety of Specially designed of ortegra2 suspension a r non-electrical.	astic covers to protect from collision damage cable provides safe support even after many years of service ollar guarantees a firm connection with the shield arms can be ordered with a short (750 mm) or long extension arm (950 mr Description	n), either electrical 🥢 for use with lights
Shock-absorbing, pla Internal steel safety of Specially designed of ortegra2 suspension a r non-electrical.	astic covers to protect from collision damage cable provides safe support even after many years of service ollar guarantees a firm connection with the shield arms can be ordered with a short (750 mm) or long extension arm (950 mr Description Suspension arm: weight class 3.5 - 7.0 kg, electrical, extension ar	n), either electrical 🥢 for use with lights arm 750 mm, spring arm 910 mm
Shock-absorbing, pla Internal steel safety of Specially designed of ortegra2 suspension a r non-electrical. 	astic covers to protect from collision damage cable provides safe support even after many years of service ollar guarantees a firm connection with the shield arms can be ordered with a short (750 mm) or long extension arm (950 mr Description	n), either electrical 🕢 for use with lights arm 750 mm, spring arm 910 mm n arm 750 mm, spring arm 910 mm
Shock-absorbing, pla Internal steel safety of Specially designed of ortegra2 suspension a r non-electrical. rticle Number -LE75-3570 -LE75-70120	astic covers to protect from collision damage cable provides safe support even after many years of service ollar guarantees a firm connection with the shield arms can be ordered with a short (750 mm) or long extension arm (950 mm Description Suspension arm: weight class 3.5 - 7.0 kg, electrical, extension a Suspension arm: weight class 7.0 - 12.0 kg, electrical, extension	m), either electrical 🕢 for use with lights arm 750 mm, spring arm 910 mm n arm 750 mm, spring arm 910 mm on arm 750 mm, spring arm 910 mm
Shock-absorbing, pla Internal steel safety of Specially designed co ortegra2 suspension a r non-electrical. 	 astic covers to protect from collision damage cable provides safe support even after many years of service collar guarantees a firm connection with the shield arms can be ordered with a short (750 mm) or long extension arm (950 mr Description Suspension arm: weight class 3.5 - 7.0 kg, electrical, extension Suspension arm: weight class 12.0 - 12.0 kg, electrical, extension Suspension arm: weight class 3.5 - 7.0 kg, electrical, extension Suspension arm: weight class 12.0 - 18.0 kg, electrical, extension Suspension arm: weight class 3.5 - 7.0 kg, electrical, extension Suspension arm: weight class 3.5 - 7.0 kg, electrical, extension Suspension arm: weight class 3.5 - 7.0 kg, electrical, extension Suspension arm: weight class 3.5 - 7.0 kg, electrical, extension Suspension arm: weight class 3.5 - 7.0 kg, electrical, extension Suspension arm: weight class 3.5 - 7.0 kg, electrical, extension Suspension arm: weight class 3.5 - 7.0 kg, electrical, extension Suspension arm: weight class 3.5 - 7.0 kg, electrical, extension Suspension arm: weight class 3.5 - 7.0 kg, electrical, extension Suspension arm: weight class 7.0 - 12.0 kg, electrical, extension Suspension arm: weight class 7.0 - 12.0 kg, electrical, extension Suspension arm: weight class 7.0 - 12.0 kg, electrical, extension Suspension arm: weight class 7.0 - 12.0 kg, electrical, extension Suspension arm: weight class 7.0 - 12.0 kg, electrical, extension Suspension arm: weight class 7.0 - 12.0 kg, electrical, extension Suspension arm: weight class 7.0 - 12.0 kg, electrical, extension Suspension arm: weight class 7.0 - 12.0 kg, electrical, extension Suspension arm: weight class 7.0 - 12.0 kg, electrical, extension Suspension arm: weight class 7.0 - 12.0 kg, electrical, extension Suspension arm: weight class 7.0 - 12.0 kg, electrical, extension Suspension arm: weight class 7.0 - 12.0 kg, electrical, extension Suspension arm: weight class 7.0 - 12.0 kg, electrical, extension Suspension arm: we	m), either electrical ights for use with lights arm 750 mm, spring arm 910 mm arm 750 mm, spring arm 910 mm on arm 750 mm, spring arm 910 mm arm 950 mm, spring arm 910 mm a arm 950 mm, spring arm 910 mm
Shock-absorbing, pla Internal steel safety of Specially designed co ortegra2 suspension a r non-electrical. rticle Number -LE75-3570 -LE75-70120 -LE75-120180 -LE95-3570	 astic covers to protect from collision damage cable provides safe support even after many years of service collar guarantees a firm connection with the shield arms can be ordered with a short (750 mm) or long extension arm (950 mr Description Suspension arm: weight class 3.5 - 7.0 kg, electrical, extension Suspension arm: weight class 12.0 - 12.0 kg, electrical, extension Suspension arm: weight class 3.5 - 7.0 kg, electrical, extension 	m), either electrical ights for use with lights arm 750 mm, spring arm 910 mm arm 750 mm, spring arm 910 mm on arm 750 mm, spring arm 910 mm arm 950 mm, spring arm 910 mm a arm 950 mm, spring arm 910 mm
Shock-absorbing, pla Internal steel safety of Specially designed co ortegra2 suspension a r non-electrical. 	 astic covers to protect from collision damage cable provides safe support even after many years of service collar guarantees a firm connection with the shield arms can be ordered with a short (750 mm) or long extension arm (950 mr Description Suspension arm: weight class 3.5 - 7.0 kg, electrical, extension Suspension arm: weight class 12.0 - 12.0 kg, electrical, extension Suspension arm: weight class 3.5 - 7.0 kg, electrical, extension Suspension arm: weight class 12.0 - 18.0 kg, electrical, extension Suspension arm: weight class 3.5 - 7.0 kg, electrical, extension Suspension arm: weight class 3.5 - 7.0 kg, electrical, extension Suspension arm: weight class 3.5 - 7.0 kg, electrical, extension Suspension arm: weight class 3.5 - 7.0 kg, electrical, extension Suspension arm: weight class 3.5 - 7.0 kg, electrical, extension Suspension arm: weight class 3.5 - 7.0 kg, electrical, extension Suspension arm: weight class 3.5 - 7.0 kg, electrical, extension Suspension arm: weight class 3.5 - 7.0 kg, electrical, extension Suspension arm: weight class 3.5 - 7.0 kg, electrical, extension Suspension arm: weight class 7.0 - 12.0 kg, electrical, extension Suspension arm: weight class 7.0 - 12.0 kg, electrical, extension Suspension arm: weight class 7.0 - 12.0 kg, electrical, extension Suspension arm: weight class 7.0 - 12.0 kg, electrical, extension Suspension arm: weight class 7.0 - 12.0 kg, electrical, extension Suspension arm: weight class 7.0 - 12.0 kg, electrical, extension Suspension arm: weight class 7.0 - 12.0 kg, electrical, extension Suspension arm: weight class 7.0 - 12.0 kg, electrical, extension Suspension arm: weight class 7.0 - 12.0 kg, electrical, extension Suspension arm: weight class 7.0 - 12.0 kg, electrical, extension Suspension arm: weight class 7.0 - 12.0 kg, electrical, extension Suspension arm: weight class 7.0 - 12.0 kg, electrical, extension Suspension arm: weight class 7.0 - 12.0 kg, electrical, extension Suspension arm: we	m), either electrical ights for use with lights arm 750 mm, spring arm 910 mm arm 750 mm, spring arm 910 mm on arm 750 mm, spring arm 910 mm arm 950 mm, spring arm 910 mm a arm 950 mm, spring arm 910 mm on arm 950 mm, spring arm 910 mm
Shock-absorbing, pla Internal steel safety of Specially designed of ortegra2 suspension a r non-electrical. rticle Number -LE75-3570 -LE75-70120 -LE95-3570 -LE95-70120 -LE95-120150 -OT75-3570 -OT75-3570 -OT75-70120	 astic covers to protect from collision damage cable provides safe support even after many years of service collar guarantees a firm connection with the shield arms can be ordered with a short (750 mm) or long extension arm (950 mr Description Suspension arm: weight class 3.5 - 7.0 kg, electrical, extension suspension arm: weight class 7.0 - 12.0 kg, electrical, extension suspension arm: weight class 3.5 - 7.0 kg, electrical, extension suspension arm: weight class 3.5 - 7.0 kg, electrical, extension suspension arm: weight class 3.5 - 7.0 kg, electrical, extension suspension arm: weight class 3.5 - 7.0 kg, electrical, extension suspension arm: weight class 3.5 - 7.0 kg, electrical, extension suspension arm: weight class 3.5 - 7.0 kg, electrical, extension suspension arm: weight class 3.5 - 7.0 kg, electrical, extension suspension arm: weight class 3.5 - 7.0 kg, electrical, extension suspension arm: weight class 3.5 - 7.0 kg, electrical, extension suspension arm: weight class 3.5 - 7.0 kg, electrical, extension suspension arm: weight class 3.5 - 7.0 kg, electrical, extension suspension arm: weight class 3.5 - 7.0 kg, extension arm 750 m suspension arm: weight class 3.5 - 7.0 kg, extension arm 750 m suspension arm: weight class 7.0 - 12.0 kg, extension arm 750 m suspension arm: weight class 7.0 - 12.0 kg, extension arm 750 m suspension arm: weight class 7.0 - 12.0 kg, extension arm 750 m suspension arm: weight class 7.0 - 12.0 kg, extension arm 750 m suspension arm: weight class 7.0 - 12.0 kg, extension arm 750 m suspension arm: weight class 7.0 - 12.0 kg, extension arm 750 m suspension arm: weight class 7.0 - 12.0 kg, extension arm 750 m suspension arm: weight class 7.0 - 12.0 kg, extension arm 750 m suspension arm: weight class 7.0 - 12.0 kg, extension arm 750 m suspension arm: weight class 7.0 - 12.0 kg, extension arm 750 m suspension arm: weight class 7.0 - 12.0 kg, extension arm 750 m suspension arm: weight class 7.0 - 12.0 kg, exten	m), either electrical 🚱 for use with lights arm 750 mm, spring arm 910 mm n arm 750 mm, spring arm 910 mm on arm 750 mm, spring arm 910 mm arm 950 mm, spring arm 910 mm on arm 950 mm, spring arm 910 mm on arm 950 mm, spring arm 910 mm on arm 950 mm, spring arm 910 mm
Shock-absorbing, pla Internal steel safety of Specially designed of ortegra2 suspension a r non-electrical. rticle Number -LE75-3570 -LE75-70120 -LE95-3570 -LE95-70120 -LE95-70120 -LE95-120150 -OT75-3570	 astic covers to protect from collision damage cable provides safe support even after many years of service cable provides safe support even after many years of service carms can be ordered with a short (750 mm) or long extension arm (950 mr Description Suspension arm: weight class 3.5 - 7.0 kg, electrical, extension a Suspension arm: weight class 7.0 - 12.0 kg, electrical, extension a Suspension arm: weight class 3.5 - 7.0 kg, electrical, extension a Suspension arm: weight class 3.5 - 7.0 kg, electrical, extension a Suspension arm: weight class 3.5 - 7.0 kg, electrical, extension a Suspension arm: weight class 3.5 - 7.0 kg, electrical, extension a Suspension arm: weight class 3.5 - 7.0 kg, electrical, extension a Suspension arm: weight class 3.5 - 7.0 kg, electrical, extension a Suspension arm: weight class 3.5 - 7.0 kg, electrical, extension a Suspension arm: weight class 3.5 - 7.0 kg, electrical, extension a Suspension arm: weight class 3.5 - 7.0 kg, electrical, extension a Suspension arm: weight class 3.5 - 7.0 kg, extension arm 750 m Suspension arm: weight class 3.5 - 7.0 kg, extension arm 750 m Suspension arm: weight class 12.0 - 18.0 kg, extension arm 750 m 	m), either electrical ights for use with lights arm 750 mm, spring arm 910 mm n arm 750 mm, spring arm 910 mm on arm 750 mm, spring arm 910 mm arm 950 mm, spring arm 910 mm n arm 950 mm, spring arm 910 mm on arm 950 mm, spring arm 910 mm on arm 950 mm, spring arm 910 mm
Shock-absorbing, pla Internal steel safety of Specially designed of ortegra2 suspension a r non-electrical. -LE75-3570 -LE75-70120 -LE95-3570 -LE95-70120 -LE95-120150 -OT75-3570 -OT75-70120 -OT75-120180 -OT75-120180	 astic covers to protect from collision damage cable provides safe support even after many years of service cable provides safe support even after many years of service carms can be ordered with a short (750 mm) or long extension arm (950 mr Description Suspension arm: weight class 3.5 - 7.0 kg, electrical, extension a Suspension arm: weight class 7.0 - 12.0 kg, electrical, extension Suspension arm: weight class 3.5 - 7.0 kg, electrical, extension Suspension arm: weight class 3.5 - 7.0 kg, electrical, extension Suspension arm: weight class 3.5 - 7.0 kg, electrical, extension Suspension arm: weight class 3.5 - 7.0 kg, electrical, extension Suspension arm: weight class 3.5 - 7.0 kg, electrical, extension Suspension arm: weight class 3.5 - 7.0 kg, electrical, extension Suspension arm: weight class 3.5 - 7.0 kg, electrical, extension Suspension arm: weight class 3.5 - 7.0 kg, electrical, extension Suspension arm: weight class 3.5 - 7.0 kg, electrical, extension Suspension arm: weight class 3.5 - 7.0 kg, extension arm 750 m Suspension arm: weight class 7.0 - 12.0 kg, extension arm 750 m Suspension arm: weight class 3.5 - 7.0 kg, extension arm 750 m Suspension arm: weight class 3.5 - 7.0 kg, extension arm 750 m 	m), either electrical for use with lights arm 750 mm, spring arm 910 mm arm 750 mm, spring arm 910 mm on arm 750 mm, spring arm 910 mm arm 950 mm, spring arm 910 mm arm 950 mm, spring arm 910 mm on arm 950 mm, spring arm 910 mm on arm 950 mm, spring arm 910 mm anm, spring arm 910 mm arm, spring arm 910 mm anm, spring arm 910 mm
Shock-absorbing, pla Internal steel safety of Specially designed of ortegra2 suspension a r non-electrical. -LE75-3570 -LE75-70120 -LE95-3570 -LE95-70120 -LE95-120150 -OT75-3570 -OT75-70120 -OT75-120180	 astic covers to protect from collision damage cable provides safe support even after many years of service cable provides safe support even after many years of service carms can be ordered with a short (750 mm) or long extension arm (950 mr Description Suspension arm: weight class 3.5 - 7.0 kg, electrical, extension a Suspension arm: weight class 7.0 - 12.0 kg, electrical, extension a Suspension arm: weight class 3.5 - 7.0 kg, electrical, extension a Suspension arm: weight class 3.5 - 7.0 kg, electrical, extension a Suspension arm: weight class 3.5 - 7.0 kg, electrical, extension a Suspension arm: weight class 3.5 - 7.0 kg, electrical, extension a Suspension arm: weight class 3.5 - 7.0 kg, electrical, extension a Suspension arm: weight class 3.5 - 7.0 kg, electrical, extension a Suspension arm: weight class 3.5 - 7.0 kg, electrical, extension a Suspension arm: weight class 3.5 - 7.0 kg, electrical, extension a Suspension arm: weight class 3.5 - 7.0 kg, electrical, extension a Suspension arm: weight class 3.5 - 7.0 kg, extension arm 750 m Suspension arm: weight class 3.5 - 7.0 kg, extension arm 750 m Suspension arm: weight class 12.0 - 18.0 kg, extension arm 750 m 	m), either electrical ights for use with lights arm 750 mm, spring arm 910 mm arm 750 mm, spring arm 910 mm on arm 750 mm, spring arm 910 mm arm 950 mm, spring arm 910 mm arm 950 mm, spring arm 910 mm on arm 950 mm, spring arm 910 mm on arm 950 mm, spring arm 910 mm nm, spring arm 910 mm nm, spring arm 910 mm nm, spring arm 910 mm nm, spring arm 910 mm

Hybrid Central Axis



HYBRID CENTRAL AXIS

The Suspension Arm System For Greater Reach

This support arm system is equipped with extra long extension arms to give the system an extended and stable reach. This is especially useful for crowded ceiling space in today's multifunctional rooms such as the so called "hybrid rooms" or to keep needed equipment outside of the sterile zone.

The system can support up to two suspension arms, each able to carry a weight of 21 kg respectively. The possibility of 360° rotation and the choice of multiple arm lengths ensure greater flexibility when it comes to room planning and the positioning of equipment.

Device Holder (e.g.)



(Individual products/ solutions on request.)

Lights for the Hybrid Central Axis



24





OT50001FA

OT54001FA

OT80002FA

OT50003FA

25

Hybrid Central Axis



HYBRID CENTRAL AXIS

Can be individually combined for up to 2 x 21 kg weight load capacity

EXTRA ADAPTER Article Number:

Column length

WARNING: For a correct installation of the Portegra2 spring arms to the new HCA extension ams an adapter is neccessary E-6600038

Column cove

Ceiling columr

Spring arm(s)

CEILING MOUNTING OPTIONS FOR THE HYBRID CENTRAL AXIS

Mounting Plate or Variable-height Ceiling Substructure

Mounting plate (HZP03) and ceiling substructures (GD60D042, GD60D022, GD60D012) allow the installation to be adapted to the respective ceiling. It is irrelevant whether the system is installed on a structural ceiling, track (HALFEN/Unistrut®) or a suspended ceiling.

Extension arm(s) with variably adjustable rotation stop

Unevenness in the ceiling or minor incorrect measurements can thus be compensated for with little effort. The customer can independently adjust the desired length of the ceiling substructures.





rticle Number	Description	
		- I
iD60D042	Long suspended support (variable distance: 610 - 1,115 mm), including isolation and mounting plate	
GD60D022 GD60D012	Medium suspended support (variable distance: 175 - 610 mm), including mounting plate Short suspended support (variable distance: 70 - 175 mm), including mounting plate	
HZP03	Ceiling mounting plate, 20 x 590 x 740 mm (H x W x D), suitable for HALFEN/Unistrut [®] systems),	
CY0005	including mounting accessories for the HCA ceiling column Cover for ceiling mounting plate HZP03, two-piece, 78 x 600 x 750 mm (H x W x D)	- E
_10005		_
HZAUCC00200	200 mm ceiling column	
HZAUCC00300	300 mm ceiling column	
HZAUCC00400	400 mm ceiling column	
HZAUCC00500	500 mm ceiling column	
	Further column lenghts on request	_
CY0001	Column cover, two-piece (Ø 360 mm, height 124 mm)	
CY0002	Column cover, two-piece (Ø 600 mm, height 152 mm)	
СҮ0003	Column cover, two-piece (Ø 600 mm, height 52 mm)	
СҮ0004	Column cover, two-piece (Ø 600 mm, height 4 mm)	
Variably adjustable ro	otation stop on all extension arm variants (Single/ Dual)	i i
HZAUC100K135	1350 mm Single extension arm: non-electrical, variably adjustable rotation stop	
HZAUC100K155	1500 mm Single extension arm: non-electrical, variably adjustable rotation stop	
HZAUC100K165	1650 mm Single extension arm: non-electrical, variably adjustable rotation stop	- 1
HZAUC100K105	1800 mm Single extension arm: non-electrical, variably adjustable rotation stop	
HZAUC100E135	1350 mm Single extension arm: electrical for lights, 3-pole sliding contact	-
HZAUC100E155	1500 mm Single extension arm: electrical for lights, 3-pole sliding contact	
HZAUC100E150	1650 mm Single extension arm: electrical for lights, 3-pole sliding contact	
HZAUC100E185	1800 mm Single extension arm: electrical for lights, 3-pole sliding contact	
HZAUC200EK135120	Dual extension arm: electrical (1350 mm) for lights, 3-pole sliding contact & non-electrical (1200 mm)	_
HZAUC200EK135120	Dual extension arm: electrical (1500 mm) for lights, 3-pole sliding contact & non-electrical (1200 mm) Dual extension arm: electrical (1500 mm) for lights, 3-pole sliding contact & non-electrical (1350 mm)	
HZAUC200EK150155	Dual extension arm: electrical (1500 mm) for lights, 3-pole sliding contact & non-electrical (1500 mm) Dual extension arm: electrical (1650 mm) for lights, 3-pole sliding contact & non-electrical (1500 mm)	
HZAUC200EK105150	Dual extension arm: electrical (1990 mm) for lights, 3-pole sliding contact & non-electrical (1990 mm) Dual extension arm: electrical (1800 mm) for lights, 3-pole sliding contact & non-electrical (1650 mm)	
HZAUC200EK195180	Dual extension arm: electrical (1950 mm) for lights, 3-pole sliding contact & non-electrical (1900 mm)	
	Further extension arm lengths on request	
OT50001FA		-
OT50001FA OT50001V60FA	Shield OT25B05 (800 mm connection element) with preset 910 mm spring arm Shield OT25B050 (600 mm connection element) with preset 910 mm spring arm	
OT5000116A	Shield OT25B050 (doo min connection element) with preset 910 min spring and Shield OT25B05I reversed, with preset 910 mm spring arm	
OT54001FA	Shield OT54B01 with preset 910 mm spring arm,	
OT54001IFA	including box with 50 sterile disposable covers (STEA-OT4) Shield OT54B01I reversed, with preset 910 mm spring arm,	
U1540011FA	including box with 50 sterile disposable coversn (STEA-OT4)	
OT50003FA	Shield OT40B04 with preset 910 mm spring arm	
OT80002FA	Shield OT40B02 with preset 910 mm spring arm	
LE6017100	YLED-1F, LED light with preset 910 mm spring arm and internal power supply unit	_
LE6026100	LED150F, LED light with preset 910 mm spring arm and external power supply unit	
LE70044FA	LED I Sof, LED light with preset 910 mm spring arm and external power supply unit	
LE70072FA	LED3 SC, LED light with preset 910 mm spring arm and external power supply unit	
LE6069111	LED6 MC, LED light with preset 910 mm spring arm and external power supply unit	
LE6069111L	LED6 MC, LED light comparable with LE6069111,	
	but including laser pointer (L)	
LE6069111KVS	LED6 MC, LED light comparable with LE6069111,	
	without laser pointer, but including camera preparation (KV) and shadow management (S)	

Please note: For full shield and LED light descriptions see pages 12 - 13 and 18 - 21.

27

MONITOR SUSPENSION SYSTEMS







MONITOR SUSPENSION SYSTEMS Robust, Compact and Versatile

For decades now, MAVIG has enjoyed being the first choice in monitor support systems. The stable, high-quality systems are perfectly designed for the daily needs of hospitals or radiology practices.

In addition, our monitor supports offer the utmost safety with high flexibility. Monitors of all manufacturers can (if they are equipped with a VESA adapter on the rear) be mounted and aligned without any problems.

MAVIG life cycle testing ensures 100% quality for all products delivered.



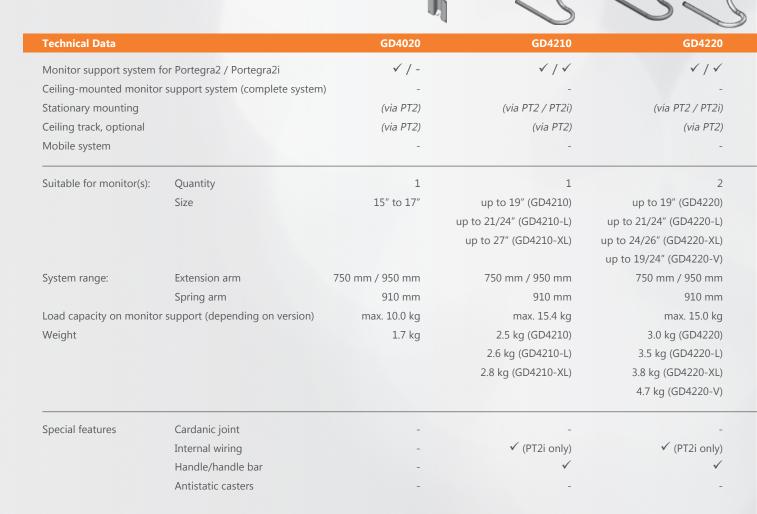
ΟΤ

MONITOR SUSPENSION SYSTEMS Overview of Technical Data

Sleek, versatile and compact for easy installation and trouble-free use. Please use this overview to decide which monitor support system is right for your needs.

What do you require?

- Stationary mounted or a track system?
- Number and size of monitors to be mounted?
- Weight category / load capacity on monitor holder
- Cabling of monitors, internal or external





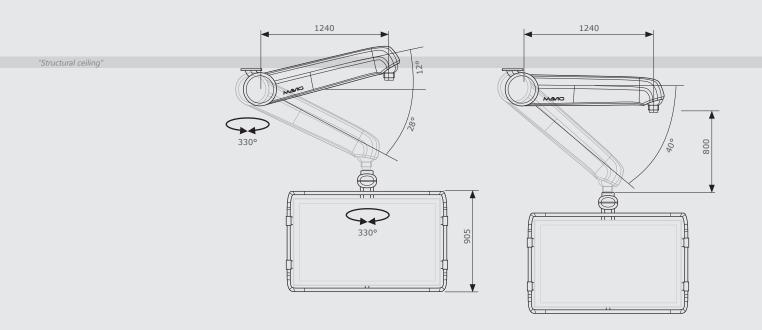


GD60: Versatile & Ideal For Large Monitors Individual and Efficient

- Stationary mounted
- Long reach thanks to spring arm length of 1240 mm
- Heavy weight loads up to 120.0 kg / 264.5 lbs possible
- Number of monitors: depending on configuration 1 or 4 8 displays, monitor / display sizes up to 60" possible
- Cardanic joint for more security in case of collision

WARNING: We recommend that before each installation, the ceiling is checked for sufficient load-bearing capacity! Installation should only be carried out by specialist personnel.

GD60 dimensions: basic model with both spring arm versions (+12° to -28° or 0° to 40°, please specify when ordering)



MAVIG

MAVIC



ΤS

ΟΤ

GD

HZA

MD

MONITOR SUSPENSION SYSTEM GD60 WITH SPRING ARM



GD60 - The Versatile Monitor Suspension System for up to 8 Monitors

Our patented cardanic joint, automatic weight balancing, free-moving operation, as well as integrated cabling and the rapid installation of different monitor sizes are only some of the many features that distinguish the GD60. The system is designed for heavy load conditions, supporting a weight capacity of up to 120.0 kg / 264.5 lbs. The suspension allows fast movements if the monitors have to move

in an emergency. This reduces friction effects and prolongs the lifetime of the system.

Other specific monitor support variations for the GD60, with different frame constructions, colours etc. (customer models: GE, Siemens, Philips, Dräger ...) available on request.

Article Number	Description	Cabling	
GD60W-4.1-F/A	For 4 monitors, in a row	Basic (earth cable, power cable)	
GD60W-4.2-F/A	For 4 monitors, double row	Basic (earth cable, power cable)	
GD60W-6-F/A	For 6 monitors, double row	Basic (earth cable, power cable)	
GD60W-8-F/A	For 8 monitors, double row	Basic (earth cable, power cable)	
GD60W-W-P/A	For (single) monitors up to 60" up to 80.0 kg including an external protective frame/guard	Basic (earth cable, power cable)	
GD60W-HL-P/A	For (single) monitors up to 60" up to 120.0 kg including an external protective frame/guard	Basic (earth cable, power cable)	
GD60-Z	VESA adapter + 1x BNC cable (30 m) for adding	an additional backup monitor	

WARNING: A ceiling mounting option must be selected for a complete system. See system enhancements/modifications below.

The GD60 system with spring arm can be mounted in different ways. If you have any questions, we are happy to help.



GD60 With Extension Arm For Greater Reach Individual and Efficient

- Maximum system/suspension arm range of 2240 mm
- Patented cardanic joint = collision protection
- Internal cabling available, e.g. with mains cables
- Friction adjustable arm joints for a brake-free system
- Stationary mounting with max. +12° up / -28° down movement (Note: Pay attention to the room height and specify the suitable range for the height adjustment when ordering!)
- Each joint with 330° rotation / rotation stop
- Load capacity: large monitors up to 60" / 120.0 kg
- Virtually maintenance-free system
- Convenient installation

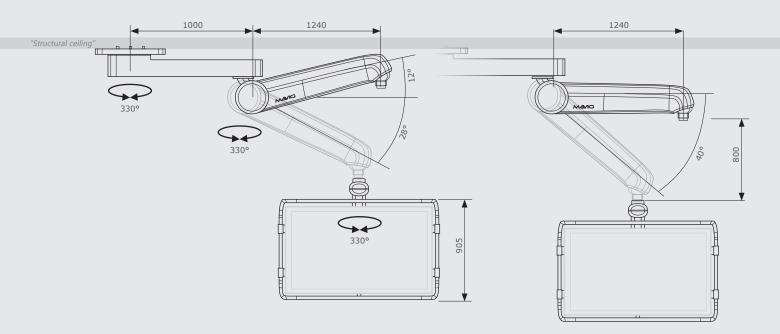


MAVIC

WARNING: We recommend that before each installation, the ceiling is checked for sufficient load-bearing capacity! Installation should only be carried out by specialist personnel.

GD60 dimensions: basic model with extension arm and in both spring arm versions (+12° to -28° or 0° to 40°, please specify when ordering)

MANG



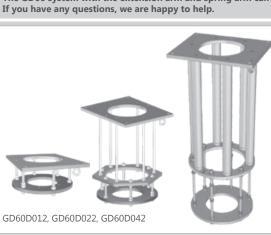


-	R. C.	GD60 – The Versatile Monitor Suspension System for up to 8 Monitors t is no coincidence that MAVIG's GD60 is the most popular monitor support system	TS
		mong leading medical technology outfitters. Designed for heavy weights up to	ОТ
		The dual version of the GD60 with the extension arm enables monitors to be uspended over a larger radius. The range means minimal space requirements	GD
		ceiling) around the patient table and, if required, the system can be easily placed outside the sterile zone.	LE
		Other specific monitor support variations for the GD60, with different rame constructions, colours etc. (customer models: GE, Siemens, Philips, Dräger)	HZ
		available on request.	
		variable on request.	M
The basic versions with	ort system with extension arm and spring arm is ava the extension arm, spring arm and monitor support		MI UT
The basic versions with a second s	ort system with extension arm and spring arm is ava the extension arm, spring arm and monitor support	ilable in many different versions.	U
The basic versions with are listed below as exan Article Number	ort system with extension arm and spring arm is ava the extension arm, spring arm and monitor support nples:	ailable in many different versions. for a large monitor up to 60″ or 4 - 8 smaller monitors (plus cabling)	U
The basic versions with are listed below as exan Article Number GD60XW-4.1-F/A	oort system with extension arm and spring arm is ava the extension arm, spring arm and monitor support nples: Description	ailable in many different versions. for a large monitor up to 60″ or 4 - 8 smaller monitors (plus cabling) Cabling	U ⁻
The basic versions with are listed below as exan Article Number GD60XW-4.1-F/A GD60XW-4.2-F/A	oort system with extension arm and spring arm is ava the extension arm, spring arm and monitor support aples: Description For 4 monitors, in a row	ailable in many different versions. for a large monitor up to 60" or 4 - 8 smaller monitors (plus cabling) Cabling Basic (earth cable, power cable)	U
The basic versions with are listed below as exan Article Number GD60XW-4.1-F/A GD60XW-4.2-F/A GD60XW-6-F/A	ort system with extension arm and spring arm is avaithe extension arm, spring arm and monitor support in the system of the syste	nilable in many different versions. for a large monitor up to 60" or 4 - 8 smaller monitors (plus cabling) Cabling Basic (earth cable, power cable) Basic (earth cable, power cable)	U W
The basic versions with are listed below as exam	ort system with extension arm and spring arm is avaithe extension arm, spring arm and monitor support in the extension arm, spring arm,	ailable in many different versions. for a large monitor up to 60" or 4 - 8 smaller monitors (plus cabling) Cabling Basic (earth cable, power cable) Basic (earth cable, power cable)	U W

WARNING: A ceiling mounting option must be selected for a complete system. See system enhancements/modifications below.

The GD60 system with the extension arm and spring arm can be extended/supplemented and modified in various ways. If you have any questions, we are happy to help.

MONITOR SUSPENSION SYSTEM GD60 WITH EXTENSION AND SPRING ARM



Suspended Ceiling Supports

The length of the respective suspended ceiling support can be adjusted independently by the customer in the corresponding areas on site or can be shortened if necessary.

WARNING: The ceiling/suspended ceiling supports are not compatible with the GD60 system with spring arm only.

MONITOR SUSPENSION SYSTEMS

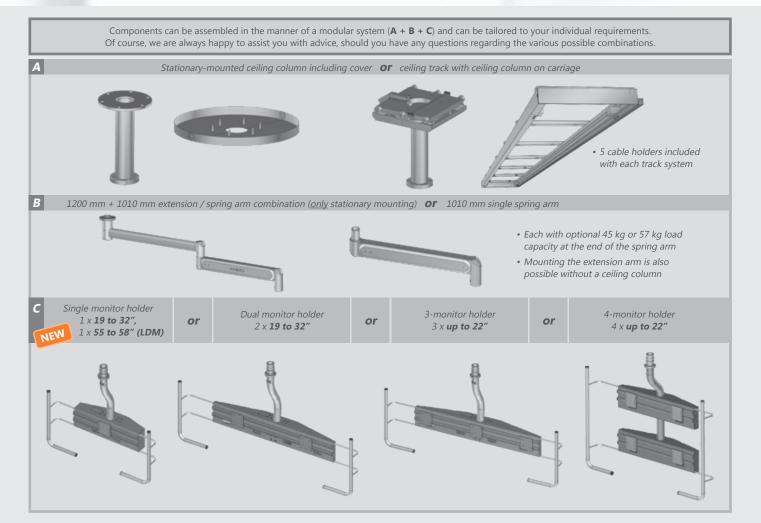
GD50 Family – The New Medium-Load Monitor Suspension System Individually Configurable

With the increasing number of clinical applications and evolving spaces, MAVIG has expanded its previous generation of medium-load monitor suspension systems into a versatile product that meets the ever-growing needs of users.

- Stationary or carriage ceiling mounting with column lengths from 140 to 490 mm
- Ceiling tracks: 2,500 or 4,000 mm in length
- Single spring arm with 1010 mm length or combination spring arm (1010 mm) plus extension arm (1200 mm)
- Maximum load capacity at the end of the spring arm (without monitor support) up to 45.0 kg or 57.0 kg
- Adjustable rotation stop in 60° steps (spring arm – monitor support)
- Vertical movement spring arm from +40° to -40° for max. 45.0 kg and from +28° to -40° for max. 57.0 kg
- Different monitor sizes (19 58") and number (1 4) (other monitor sizes upon request)



Warning: We recommend that before each installation, the ceiling is checked for sufficient load-bearing capacity! Installation should only be carried out by specialist personnel.





GD50 FAMILY: MEDIUM LOAD MONITOR SUSPENSION SYSTEM

The GD50 monitor suspension system is available in several different versions. Choose from the following systems the one suitable for you and complete the code of the desired column length you require within the article number – digits xx:


490 mm = Code F1, 390 mm = Code E1, 290 mm = Code D1, 240 mm = Code C1, 190 mm = Code B1, 140 mm = Code A1

-50 mm		
Article Number	Description	GD
GD5000xx1Z01AAZ1Z1	GD50 for stationary mounting, spring arm only, max. 45 kg load capacity, for 1 monitor	GD
GD5000xx1Z01ABZ1Z1	GD50 for stationary mounting, spring arm only, max. 45 kg load capacity, for 2 monitors	
GD5000xx1Z01ACZ1Z1	GD50 for stationary mounting, spring arm only, max. 45 kg load capacity, for 3 monitors	LE
GD5000xx1Z01ADZ1Z1	GD50 for stationary mounting, spring arm only, max. 45 kg load capacity, for 4 monitors	
GD5000xx1Z01AFZ1Z1	GD50 for stationary mounting, spring arm only, max. 45 kg load capacity, for 1 monitor (LDM)	HZA
GD5000xx1Z02AAZ1Z1	GD50 for stationary mounting, spring arm only, max. 57 kg load capacity, for 1 monitor	ΠΖΑ
GD5000xx1Z02ABZ1Z1	GD50 for stationary mounting, spring arm only, max. 57 kg load capacity, for 2 monitors	
GD5000xx1Z02ACZ1Z1	GD50 for stationary mounting, spring arm only, max. 57 kg load capacity, for 3 monitors	MD
GD5000xx1Z02ADZ1Z1	GD50 for stationary mounting, spring arm only, max. 57 kg load capacity, for 4 monitors	
GD5000xx1Z02AFZ1Z1	GD50 for stationary mounting, spring arm only, max. 57 kg load capacity, for 1 monitor (LDM)	
GD5000xx1Z03AAZ1Z1	GD50 for stationary mounting, extension & spring arm, max. 45 kg load capacity, for 1 monitor	UT
GD5000xx1Z03ABZ1Z1	GD50 for stationary mounting, extension & spring arm, max. 45 kg load capacity, for 2 monitors	
GD5000xx1Z03ACZ1Z1	GD50 for stationary mounting, extension & spring arm, max. 45 kg load capacity, for 3 monitors	WD
GD5000xx1Z03ADZ1Z1	GD50 for stationary mounting, extension & spring arm, max. 45 kg load capacity, for 4 monitors	
GD5000xx1Z03AFZ1Z1	GD50 for stationary mounting, extension & spring arm, max. 45 kg load capacity, for 1 monitor (LDM)	-
GD5000xx1Z04AAZ1Z1	GD50 for stationary mounting, extension & spring arm, max. 57 kg load capacity, for 1 monitor	VH
GD5000xx1Z04ABZ1Z1	GD50 for stationary mounting, extension & spring arm, max. 57 kg load capacity, for 2 monitors	
GD5000xx1Z04ACZ1Z1	GD50 for stationary mounting, extension & spring arm, max. 57 kg load capacity, for 3 monitors	DGS
GD5000xx1Z04ADZ1Z1	GD50 for stationary mounting, extension & spring arm, max. 57 kg load capacity, for 4 monitors	
GD5000xx1Z04AFZ1Z1	GD50 for stationary mounting, extension & spring arm, max. 57 kg load capacity, for 1 monitor (LDM)	
GD5025Z00xx1AAZ1Z1	GD50 on 2.5 m ceiling track, spring arm only, max. 45 kg load capacity, for 1 monitor	GR
GD5025Z00xx1ABZ1Z1	GD50 on 2.5 m ceiling track, spring arm only, max. 45 kg load capacity, for 2 monitors	
GD5025Z00xx1ACZ1Z1	GD50 on 2.5 m ceiling track, spring arm only, max. 45 kg load capacity, for 3 monitors	
GD5025Z00xx1ADZ1Z1	GD50 on 2.5 m ceiling track, spring arm only, max. 45 kg load capacity, for 4 monitors	
GD5025Z00xx1AFZ1Z1	GD50 on 2.5 m ceiling track, spring arm only, max. 45 kg load capacity, for 1 monitor (LDM)	-
GD5025Z00xx2AAZ1Z1	GD50 on 2.5 m ceiling track, spring arm only, max. 57 kg load capacity, for 1 monitor	
GD5025Z00xx2ABZ1Z1	GD50 on 2.5 m ceiling track, spring arm only, max. 57 kg load capacity, for 2 monitors	
GD5025Z00xx2ACZ1Z1	GD50 on 2.5 m ceiling track, spring arm only, max. 57 kg load capacity, for 3 monitors	
GD5025Z00xx2ADZ1Z1 GD5025Z00xx2AFZ1Z1	GD50 on 2.5 m ceiling track, spring arm only, max. 57 kg load capacity, for 4 monitors GD50 on 2.5 m ceiling track, spring arm only, max. 57 kg load capacity, for 1 monitor (LDM)	
		-
GD5040Z00xx1AAZ1Z1	GD50 on 4.0 m ceiling track, spring arm only, max. 45 kg load capacity, for 1 monitor	
GD5040Z00xx1ABZ1Z1	GD50 on 4.0 m ceiling track, spring arm only, max. 45 kg load capacity, for 2 monitors	
GD5040Z00xx1ACZ1Z1 GD5040Z00xx1ADZ1Z1	GD50 on 4.0 m ceiling track, spring arm only, max. 45 kg load capacity, for 3 monitors	
GD5040Z00xx1ADZ1Z1 GD5040Z00xx1AFZ1Z1	GD50 on 4.0 m ceiling track, spring arm only, max. 45 kg load capacity, for 4 monitors GD50 on 4.0 m ceiling track, spring arm only, max. 45 kg load capacity, for 1 monitor (LDM)	
		-
GD5040Z00xx2AAZ1Z1	GD50 on 4.0 m ceiling track, spring arm only, max. 57 kg load capacity, for 1 monitor	
GD5040Z00xx2ABA1Z1 GD5040Z00xx2ACZ1Z1	GD50 on 4.0 m ceiling track, spring arm only, max. 57 kg load capacity, for 2 monitors GD50 on 4.0 m ceiling track, spring arm only, max. 57 kg load capacity, for 3 monitors	
GD5040Z00xx2ACZ1Z1 GD5040Z00xx2ADZ1Z1	GD50 on 4.0 m ceiling track, spring arm only, max. 57 kg load capacity, for 5 monitors GD50 on 4.0 m ceiling track, spring arm only, max. 57 kg load capacity, for 4 monitors	
GD5040Z00xx2AD2121 GD5040Z00xx2AFZ1Z1	GD50 on 4.0 m ceiling track, spring arm only, max. 57 kg load capacity, for 4 monitors	
	cost of the meeting rack, spring and only, max or ky load capacity, for 1 monitor (com)	

WARNING: A ceiling mounting option must be selected for a complete system. (stationary mounted systems only)

Article Number	Description (illustrations see pages 25/35)
HZP03	Ceiling mounting plate, 20 x 590 x 740 mm (H x W x D), suitable for HALFEN/Unistrut® systems), including mounting accessories for the GD50 ceiling column
CY0005	Cover for ceiling mounting plate HZP03, two-piece, 78 x 600 x 750 mm (H x W x D)
GD60D042 GD60D022 GD60D012	Long suspended support (variable distance: 610 - 1,115 mm), including isolation and mounting plate Medium suspended support (variable distance: 175 - 610 mm), including mounting plate Short suspended support (variable distance: 70 - 175 mm), including mounting plate

GD50 stationary mounted systems



GD4210	Single monitor support* for one monitor up to 19", VESA adapter 75/100 mm
GD4210-L	Single monitor support* for one monitor up to 21"/24", VESA adapter 75/100 mm
GD4210-XL	Single monitor support* for one monitor up to 27", VESA adapter 75/100 mm
GD4220	Dual monitor support* for monitors up to 19", VESA adapter 100 mm, horizontal arrangement
GD4220-L	Dual monitor support* for monitors up to 21"/24", VESA adapter 100 mm, horizontal arrangement
GD4220-XL	Dual monitor support* for monitors up to 24"/26", VESA adapter 100 mm, horizontal arrangement
GD4220-V	Dual monitor support* for monitors up to 19"/24", VESA adapter 100 mm, vertical arrangement
GD4020	Single monitor support* for one 15" to 17" displays, VESA adapter 100 mm
	* Monitor support without extension / spring arm, cabling and monitors.

PLEASE NOTE: A monitor data sheet, which includes housing outer dimensions, VESA format and positioning as well as weight without stand and with cable is required for correct selection of the suspension arm.

MONITOR TROLLEY MD71

MD71 – Mobile Monitor Trolley

As a mobile system, the MD71 monitor trolley was developed for rooms where ceiling suspension is not possible.

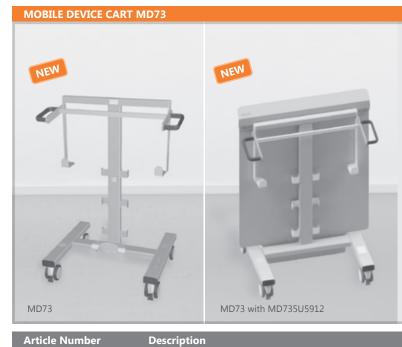
- Maximum load capacity of 12.0 kg per VESA adapter (75/100 mm)
- Flexible mounting of up to three 19" - 27" monitors
- Internal cabling possible
- Adjustable handle
- (additional lower monitor protection)
- 4 antistatic and free-moving castors with locking brake

The new base is as small as possible but still has the necessary stability. The cable mount on the stand column accommodates excess cable length and prevents unnecessary trip hazards.

Article Number	Description
MD711	Monitor trolley* with VESA adapter 75/100 mm for one monitor up to 32"
MD712	Monitor trolley* with two VESA adapters 75/100 mm for each monitor up to 27"
MD713	Monitor trolley* with three VESA adapters 75/100 mm for each monitor up to 27"
	* Monitor trolley MD71 without cabling and monitor(s).



MOBILE ACCESSOR	Y TROLLEY MD-69	
- 1 III2	MD-69 – Mobile Accessory Trolley	TS
	The MD-69 serves as a mounting option for devices that can be attached to a 10 x 25 mm flat-profile rail, such as the control modules for a C-arm.	ОТ
-	 Low space requirement with maximum tipping prevention Electroconductive castors (two with locking brake) 	GD
	 DIN (10 x 25 mm) flat-profile rail for device mounting at approx. 810 mm in height (measured from the ground) Maximum load capacity: 8.5 kg 	LE
		HZA
100		MD
MD-69	ET	UT
Article Number	Description	WD
MD-69	Mobile accessory trolley* with rail, for attaching control modules and other devices * Accessory trolley MD-69 without cabling and accessories	VH
		DGS



MD73 – Mobile Device Cart

The mobile cart MD73 serves as mobile holder for control modules, which can be attached. The accessory rail is included in two versions, for use in the US and EU.

In addition, an optional X-ray protective curtain with upper radiation protection (MD735U5912) can be attached to the cart.

- Minimal space requirements and maximum tilt resistance
- Four Electro-conductive casters, each one with cable deflector & parking brake
- Ergonomically height adjustable (78 99 cm, in 10 steps) accessory rails for control module mounting
- Weight load capacity / profile of accessory rail: max. 8.5 kg / EU: 25 x10 mm and US: 28.6 x 9.5 mm
- Stainless steel holder for a pedal foot switch
- Outer dimensions: 1101 x 827 x 610 mm (H x W x D, without curtain) 1196 x 827 x 610 mm (H x W x D, with curtain)

Article Number

MD73 MD735U5912 Mobile device cart* with accessory rail for attachment of e.g. control modules Optionale X-ray protective curtain with 0.50 mm Pb for mobile cart MD73

* Device cart MD73 without cabling and accessories

GR

Safe & Comfortable LOWER BODY SCATTERED RADIATION PROTECTION

Lower body protection systems are an integral part of every radiation protection concept for interventional radiology and surgical rooms. They reduce secondary radiation substantially. Interventional radiology presents a classic situation where optimal protection is needed, requiring the combination of ceiling-suspended radiation protection and lower body protection with an upper shield. The lower body protection panels absorb radiation from below the table and shield the lower extremities and genital area of the examiner.

Advantages of MAVIG Lower Body Protection Systems

- Easy to remove attachments for easy patient transfers
- Individual soft lead rubber panels for better movement of the C-arm, greater examiner comfort and easier part replacement
- Angled attachments for excellent patient access and protection from secondary radiation
- Inexpensive replacement The systems are made up of individual parts that can be replaced separately
- Stainless steel metal components for a long life
- Universal adapter to fit all industry table rail sizes or a fitted solution for specific rail dimensions such as GE (7.7 x 25 mm), Toshiba/Canon (9 x 25 mm) and Philips/Siemens (10 x 25 mm)

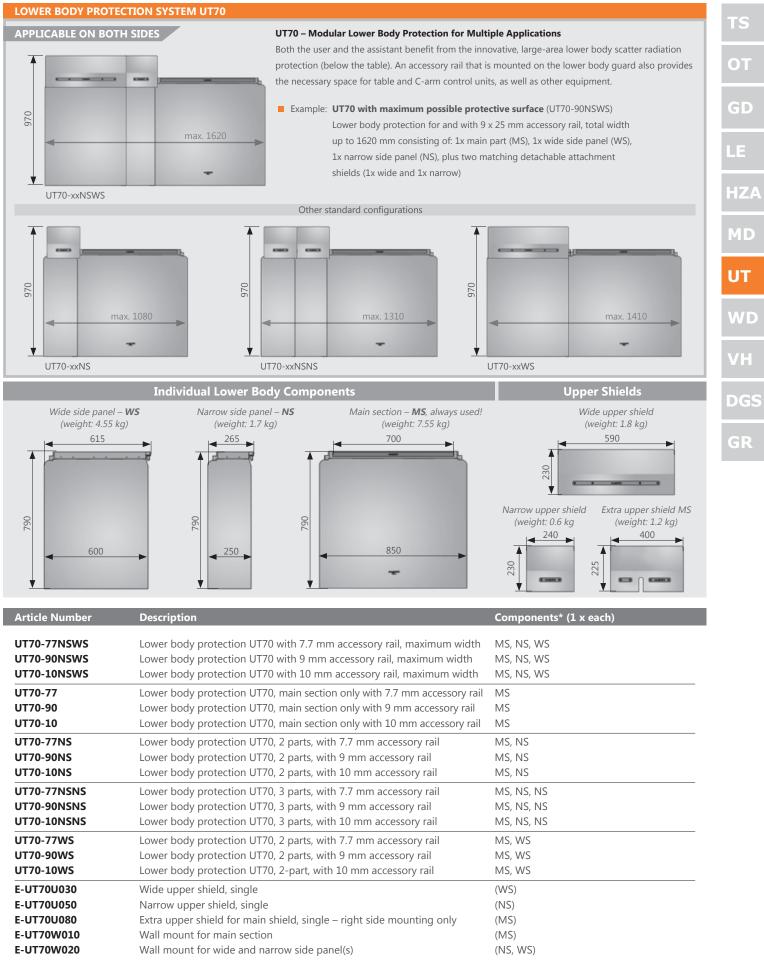




UT70: Modular Lower Body Protection For Multiple Applications Largest Possible Flexibility – Maximum Protection

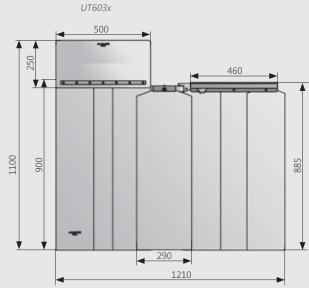






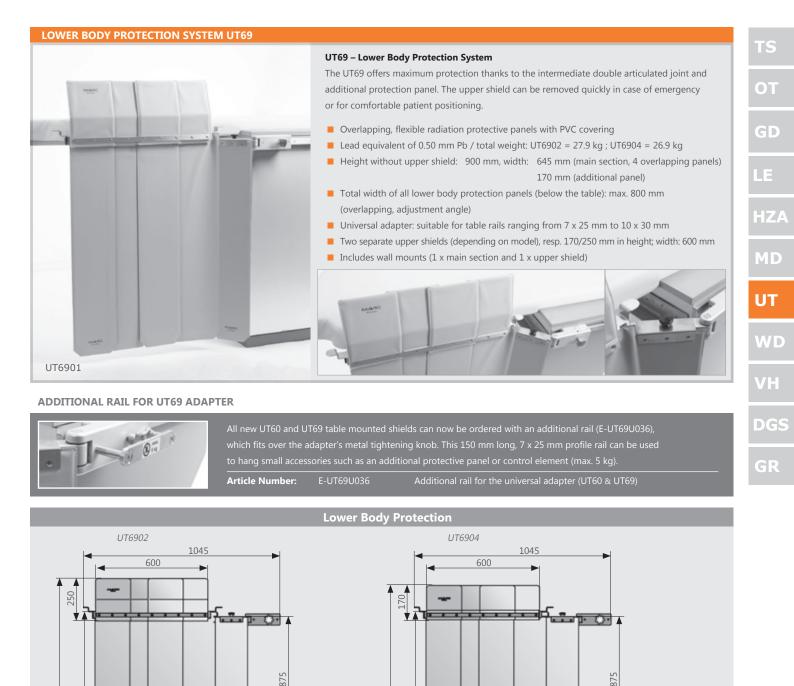
* The side panel components are always supplied with a suitable upper shield.

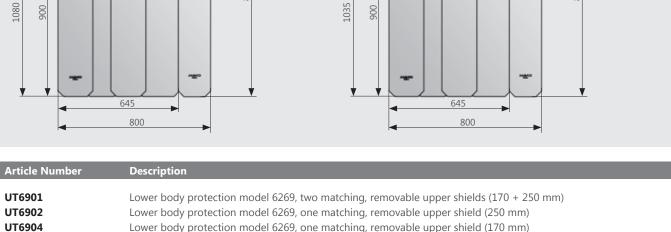




Article Number	Description
UT6030	Lower body protection model 6030 with 460 mm accessory rail (GE, profile: 7.7 x 25 mm)
UT6031	Lower body protection model 6031 with 460 mm accessory rail (Toshiba/Canon, profile: 9 x 25 mm)
UT6032	Lower body protection model 6032 with 460 mm accessory rail (Philips/Siemens, profile: 10 x 25 mm)
UT6030I	Lower body protection, comparable to UT6030, but inverted / mirrored laterally
UT6031I	Lower body protection, comparable to UT6031, but inverted / mirrored laterally
UT6032I	Lower body protection, comparable to UT6032, but inverted / mirrored laterally







Lower body protection model 6269, one matching, removable upper shield (170 mm)

LOWER BODY PROTECTION SYSTEM UT6001

APPLICABLE ON BOTH SIDES



UT6001 – Lower Body Protection System

The UT6001 is MAVIG's table-mounted radiation shield with freely suspended panels for tilting tables **up to 15°**. The double-jointed adapter for the table rail enables the user to have a position very close to the table. The UT6001 has been designed so that it can be placed on either side of the table, thus permitting more versatile application possibilities.

The lower body protection system has been equipped with the universal adapter from MAVIG and therefore fits all table rails with profiles from 7 x 25 mm to 10×30 mm.

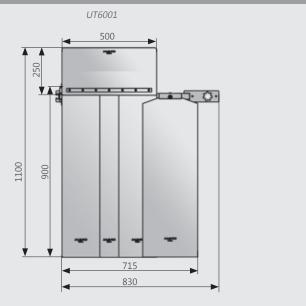
- Overlapping, flexible radiation protection panels with PVC covering
- Can be mounted on both sides of the table (mirror image)
- Lead equivalent of 0.50 mm Pb
- Dimensions of the UT6001: Main section 900 x 500 mm (H x W; three overlapping panels) Upper shield 250 x 500 mm (H x W) Additional panel 290 mm (W)
 Total weight: 16.5 kg
- Includes wall mounts (1x for main section and 1x upper shield)

ADDITIONAL RAIL FOR UT6001 ADAPTER



All new UT60 and UT69 table mounted shields can now be ordered with an additional rail (E-UT69U036), which fits over the adapter's metal tightening knob. This 150 mm long, 7 x 25 mm profile rail can be used to hang small accessories such as an additional protective panel or control element (max. 5 kg).

 Article Number:
 E-UT69U036
 Additional rail for the universal adapter (UT60 & UT69)



Lower Body Protection

Article Number

Description

UT6001

Lower body protection with universal adapter, suitable for accessory rails from 7 x 25 mm to 10 x 30 mm



ΤS

ΟΤ

GD

LE.

VH

DGS

RADIATION PROTECTIVE PANELS UT30



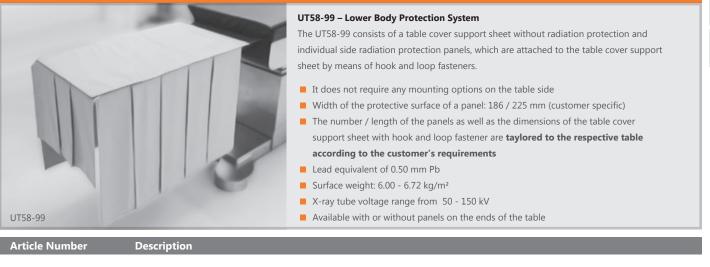
UT30 - Individual, Modular Lower Body Protection System

The UT30 fills a gap in radiation protection for surgical tables. The uniform panels can be combined and strategically placed to meet different applications and protection needs. The lightweight panels are especially suitable for surgical tables with height adjustable segments.

- Lead equivalent of 0.50 mm Pb
- Length/weight of protection panel: 600 mm / 1.55 kg, 750 mm / 1.75 kg and 900 mm / 1.95 kg
- Width of a single panel: 290 mm (overlap of at least 20 mm recommended)
- Suitable for flat section panels ranging from 7 x 25 mm to 10 x 30 mm
- Panels should be placed to create an overlapping effect

Article Number	Description	
UT3060SET	The basic set contains 3 panels, each 600 x 290 mm (L x W), 0.50 mm Pb	MD
UT3075SET	The basic set contains 3 panels, each 750 x 290 mm (L x W), 0.50 mm Pb	
UT3090SET	The basic set contains 3 panels, each 900 x 290 mm (L x W), 0.50 mm Pb	UT
UT3060SL	Single panel, 600 x 290 mm (L x W) for adding to and extending a set, 0.50 mm Pb	
UT3075SL UT3090SL	Single panel, 750 x 290 mm (L x W), for adding to and extending a set, 0.50 mm Pb Single panel, 900 x 290 mm (L x W), for adding to and extending a set, 0.50 mm Pb	WD

LOWER BODY PROTECTIVE PANELS UT58-99

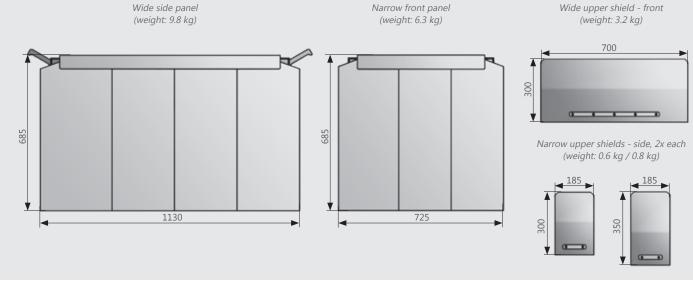


UT58-99

Lower body protection table cover support sheet (without protection) plus via hook and loop fasteners attached 1 to x X-ray protective panels of the required length and width with a lead equivalent of 0.50 mm Pb

As an option with or without panels on the ends of the table





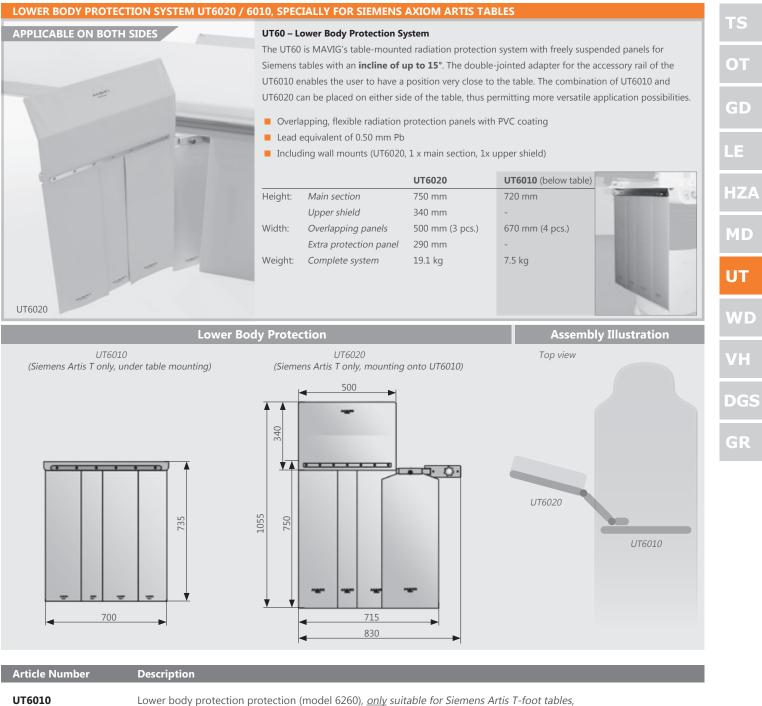
Article Number

Description

UT5001

Lower body protection model, for adaptation to Siemens Artis-zee multi-purpose tables by means of a special frame construction, one wide side panel and one wide front panel, each including matching add-on attachment shields (1x front, 4x side)





with accessory rail (10 x 25 mm) for adaptation of the UT6020 (either side of the table possible) Lower body protection system (model 6260), <u>only</u> for mounting onto the UT6010 accessory rail (10 x 25 mm)

UT6020

MOBILE RADIATION PROTECTION Mobile Shields For Flexible Use

To ensure that radiation protection shields do not become a disturbance factor in a room, the objectives must be set high as early as the design and development stage. All requirements in the workplace must be taken into account, combining the needs of personnel, process methodology and equipment.

MAVIG produces mobile shields from the most modern protective material in a variety of options, individually tailored to your wishes.

With the exception of models WD258, all of our mobile shields are fitted with special wheels to reduce electrostatic charges.





Web: Mobile

MOBILE RADIATION PROTECTIVE SHIELD WD261



The body-contoured, individually height-adjustable, mobile radiation protective shield provides mobile X-ray protection in any location where radiation protection is currently absent or lacks flexibility, leaving your safety at risk and disrupting your work routine.

- Free-moving and effortless height adjustment to fit individual needs
- Anatomically formed for a close body fit
- Easy and comfortable control pedal use
- Electrically conductive wheels with brakes (back) and cable guards (front)
- Durable and easy to clean outer material: MAVIG ComforTex[®] HPMF

Dimensions: Lead equivalent: Curtain material: Height: 1060 - 1360 mm / 910 - 1210 mm (short version) Width: 635 mm / Depth: 562 mm 0.50 mm Pb ComforTex[®] HPMF, dual colour design mandarin/titan

Article Number	Description
WD26105	Mobile radiation protective shield, 0.50 mm Pb, height 1060 - 1360 mm Includes box with 20 sterile disposable covers (STEA-WD261)
WD26105-S	Short version of the mobile radiation protective shield, 0.50 mm Pb, height 910 - 1210 mm Includes box with 20 sterile disposable covers (STEA-WD261)
STEA-WD261	20 sterile disposable covers for radiation protection shield WD261 (both models)



TS

ΟΤ

GD

HZA

MD

UΤ

VD

MOBILE RADIATION PROTECTIVE SHIELD WD257 – G-SERIES / LEAD GLASS



Upper and lower body radiation protection are combined into one mobile system. The upper part of the WD257 consists of a transparent lead glass panel with a Pb value of 0.50 mm Pb and a width of 700 mm.

The lower part consists of a stable steel-plated body (WD257xG in RAL 9010 / pure-white) and offers radiation protection with a value of 1.00 mm Pb over an area of 780 x 950 mm (W x H).

Thanks to the spring support below, the protection panel can be smoothly and continuously adjusted in height from 1150 mm (min. wall height) to 1880 mm (max. protection height) and can be almost completely retracted into the steel-plated body.

The WD2572xG model also has an accessory rail for equipment up to 4.0 kg.

Article Number	Description	
WD2571G	Mobile radiation protective shield with steel body base (1.00 mm Pb), width: 780 mm, height: 1040 mm	V
	Height-adjustable lead glass panel (0.50 mm Pb), width: 700 mm, total height: 1150 - 1880 mm	
WD25720G	Mobile radiation protective shield, comparable with WD2571, but with additional rail (profile 7.7 x 25 mm)	V
	for accessories with a maximum total weight of 4.0 kg	
WD25721G	Mobile radiation protection shield, comparable with WD2571, but with additional rail (profile 9 x 25 mm)	
	for accessories with a maximum total weight of 4.0 kg	D
WD25722G	Mobile radiation protection shield, comparable with WD2571, but with additional rail (profile 10 x 25 mm)	
	for accessories with a maximum total weight of 4.0 kg	G



Mobile radiation protective shields WD302 and WD304 with height-adjustable pane, so that they can be easily placed over the patient's body by way of the cut-out section. Secondary radiation emitted from the patient's body can thus always be effectively shielded.

- Dimensions mobile shield (1.00 mm Pb), including castors: Width 780 mm, height 780 mm
- Acrylic shield (0.50 mm Pb): width: 700/1,100 mm,
- Lateral edge reinforcement for increased safety
- Total shield height: 1430 to 1900 mm
- WD3041 with additional panel protection (0.50 mm Pb): width 500 mm, height 640 mm

Article Number	Description
WD3021	Mobile radiation protective shield with steel body (1.00 mm Pb), width: 780 mm, height: 780 mm Height adjustable lead acrylic shield with contoured cut-out (0.50 mm Pb), width: 700/1,100 mm, overall height: 1430 - 1900 mm
WD3041	Mobile radiation protective shield, comparable with W3021, but with lateral lower body protection consisting of overlapping protection panels (0.50 mm Pb), width: 500 mm
E-WD304B02	Side panel upgrade kit, extra WD3021 lower protection panels that can be mounted to the WD3041

MOBILE RADIATION PROTECTIVE SHIELD WD204



Description

WD204 – Mobile Radiation Protective Screen

People working in environments exposed to radiation must be adequately protected. The mobile protection screen WD204 combines upper and lower body protection in one product.

The mobile protection screen WD204, available in different widths, consists of an upper part with a transparent lead glass window and a lower protective part. MAVIG offers the mobile protection screen WD204 with a lead equivalent of 0.50 mm Pb or 2.00 mm Pb. The window has always a lead equivalent value of 2.00 mm Pb.

Article Number

WD204-0507	Mobile protection screen in aluminium construction, 0.50 mm Pb, width: 700 mm, total height: 1950 mm,
	with a lead glass window (2.00 mm Pb) - vision area: 460 x 360 mm (H x W)
WD204-0508	Protection screen, comparable with WD204-0507, but width: 800 mm
WD204-0509	Protection screen, comparable with WD204-0507, but width: 900 mm, lead glass window 460 x 460 mm (H x W)
WD204-0510	Protection screen, comparable with WD204-0507, but width: 1000 mm, lead glass window 460 x 460 mm (H x W)
WD204-0511	Protection screen, comparable with WD204-0507, but width: 1100 mm, lead glass window 460 x 460 mm (H x W)
WD204-0512	Protection screen, comparable with WD204-0507, but width: 1200 mm, lead glass window 460 x 560 mm (H x W)
WD204-0513	Protection screen, comparable with WD204-0507, but width: 1300 mm, lead glass window 460 x 560 mm (H x W)
WD204-0514	Protection screen, comparable with WD204-0507, but width: 1400 mm, lead glass window 460 x 660 mm (H x W)
WD204-0515	Protection screen, comparable with WD204-0507, but width: 1500 mm, lead glass window 460 x 660 mm (H x W)
WD204-0516	Protection screen, comparable with WD204-0507, but width: 1600 mm, lead glass window 460 x 760 mm (H x W)
WD204-0517	Protection screen, comparable with WD204-0507, but width: 1700 mm, lead glass window 460 x 760 mm (H x W)
WD204-2007	Protection screen, comparable with WD204-0507, but lead equivalent of 2.00 mm Pb
WD204-2007 WD204-2008	Protection screen, comparable with WD204-0507, but lead equivalent of 2.00 mm Pb Protection screen, comparable with WD204-0508, but lead equivalent of 2.00 mm Pb
WD204-2008	Protection screen, comparable with WD204-0508, but lead equivalent of 2.00 mm Pb
WD204-2008 WD204-2009	Protection screen, comparable with WD204-0508, but lead equivalent of 2.00 mm Pb Protection screen, comparable with WD204-0509, but lead equivalent of 2.00 mm Pb
WD204-2008 WD204-2009 WD204-2010	Protection screen, comparable with WD204-0508, but lead equivalent of 2.00 mm Pb Protection screen, comparable with WD204-0509, but lead equivalent of 2.00 mm Pb Protection screen, comparable with WD204-0510, but lead equivalent of 2.00 mm Pb
WD204-2008 WD204-2009 WD204-2010 WD204-2011	Protection screen, comparable with WD204-0508, but lead equivalent of 2.00 mm Pb Protection screen, comparable with WD204-0509, but lead equivalent of 2.00 mm Pb Protection screen, comparable with WD204-0510, but lead equivalent of 2.00 mm Pb Protection screen, comparable with WD204-0511, but lead equivalent of 2.00 mm Pb
WD204-2008 WD204-2009 WD204-2010 WD204-2011 WD204-2012	Protection screen, comparable with WD204-0508, but lead equivalent of 2.00 mm Pb Protection screen, comparable with WD204-0509, but lead equivalent of 2.00 mm Pb Protection screen, comparable with WD204-0510, but lead equivalent of 2.00 mm Pb Protection screen, comparable with WD204-0511, but lead equivalent of 2.00 mm Pb Protection screen, comparable with WD204-0512, but lead equivalent of 2.00 mm Pb
WD204-2008 WD204-2009 WD204-2010 WD204-2011 WD204-2012 WD204-2013	Protection screen, comparable with WD204-0508, but lead equivalent of 2.00 mm Pb Protection screen, comparable with WD204-0509, but lead equivalent of 2.00 mm Pb Protection screen, comparable with WD204-0510, but lead equivalent of 2.00 mm Pb Protection screen, comparable with WD204-0511, but lead equivalent of 2.00 mm Pb Protection screen, comparable with WD204-0512, but lead equivalent of 2.00 mm Pb Protection screen, comparable with WD204-0513, but lead equivalent of 2.00 mm Pb
WD204-2008 WD204-2009 WD204-2010 WD204-2011 WD204-2012 WD204-2013 WD204-2014	Protection screen, comparable with WD204-0508, but lead equivalent of 2.00 mm Pb Protection screen, comparable with WD204-0509, but lead equivalent of 2.00 mm Pb Protection screen, comparable with WD204-0510, but lead equivalent of 2.00 mm Pb Protection screen, comparable with WD204-0511, but lead equivalent of 2.00 mm Pb Protection screen, comparable with WD204-0512, but lead equivalent of 2.00 mm Pb Protection screen, comparable with WD204-0512, but lead equivalent of 2.00 mm Pb Protection screen, comparable with WD204-0513, but lead equivalent of 2.00 mm Pb Protection screen, comparable with WD204-0514, but lead equivalent of 2.00 mm Pb
WD204-2008 WD204-2009 WD204-2010 WD204-2011 WD204-2012 WD204-2013 WD204-2014 WD204-2015	Protection screen, comparable with WD204-0508, but lead equivalent of 2.00 mm Pb Protection screen, comparable with WD204-0509, but lead equivalent of 2.00 mm Pb Protection screen, comparable with WD204-0510, but lead equivalent of 2.00 mm Pb Protection screen, comparable with WD204-0511, but lead equivalent of 2.00 mm Pb Protection screen, comparable with WD204-0512, but lead equivalent of 2.00 mm Pb Protection screen, comparable with WD204-0513, but lead equivalent of 2.00 mm Pb Protection screen, comparable with WD204-0513, but lead equivalent of 2.00 mm Pb Protection screen, comparable with WD204-0513, but lead equivalent of 2.00 mm Pb Protection screen, comparable with WD204-0514, but lead equivalent of 2.00 mm Pb

NOTE:

This model is also available with a higher lead equivalent value up to 10.00 mm Pb maximum (e.g. for applications in nuclear medicine). Prices and further information on request.



MOBILE RADIATION PROTECTIVE SHIELD WD504



WD504 – Large Lead Glass Screen

The WD504, available in different widths, with the large lead glass screen provides maximum protection with a clear view for personnel.

Adapted to your needs, MAVIG offers the mobile protection screen WD504 in two different lead equivalents, 0.50 mm Pb or 2.00 mm Pb. The window has always a lead equivalent value of 2.00 mm Pb.

Article Number	Description
WD504-0507	Mobile protection screen in aluminium construction, 0.50 mm Pb, with: 700 mm, total height: 1950 mm,
	with lead glass window (2.00 mm Pb) - vision area: 784 x 576 mm (H x W)
WD504-0508	Protection screen, comparable with WD504-0507, but width: 800 mm, lead glass window 784 x 676 mm (H x W)
WD504-0509	Protection screen, comparable with WD504-0507, but width: 900 mm, lead glass window 784 x 776 mm (H x W)
WD504-0510	Protection screen, comparable with WD504-0507, but width: 1000 mm, lead glass window 784 x 876 mm (H x W)
WD504-0511	Protection screen, comparable with WD504-0507, but width: 1100 mm, lead glass window 784 x 976 mm (H x W)
WD504-0512	Protection screen, comparable with WD504-0507, but width: 1200 mm, lead glass window 784 x 1076 mm (H x W)
WD504-0513	Protection screen, comparable with WD504-0507, but width: 1300 mm, lead glass window 784 x 1176 mm (H x W)
WD504-0514	Protection screen, comparable with WD504-0507, but width: 1400 mm, lead glass window 784 x 1276 mm (H x W)
WD504-0515	Protection screen, comparable with WD504-0507, but width: 1500 mm, lead glass window 784 x 1376 mm (H x W)
WD504-0516	Protection screen, comparable with WD504-0507, but width: 1600 mm, lead glass window 784 x 1476 mm (H x W)
WD504-0517	Protection screen, comparable with WD504-0507, but width: 1700 mm, lead glass window 784 x 1576 mm (H x W)
WD504-2007	Protection screen, comparable with WD504-0507, but lead equivalent of 2.00 mm Pb
WD504-2008	Protection screen, comparable with WD504-0508, but lead equivalent of 2.00 mm Pb
WD504-2009	Protection screen, comparable with WD504-0509, but lead equivalent of 2.00 mm Pb
WD504-2010	Protection screen, comparable with WD504-0510, but lead equivalent of 2.00 mm Pb
WD504-2011	Protection screen, comparable with WD504-0511, but lead equivalent of 2.00 mm Pb
WD504-2012	Protection screen, comparable with WD504-0512, but lead equivalent of 2.00 mm Pb
WD504-2013	Protection screen, comparable with WD504-0513, but lead equivalent of 2.00 mm Pb
WD504-2014	Protection screen, comparable with WD504-0514, but lead equivalent of 2.00 mm Pb
WD504-2015	Protection screen, comparable with WD504-0515, but lead equivalent of 2.00 mm Pb
WD504-2016	Protection screen, comparable with WD504-0516, but lead equivalent of 2.00 mm Pb
WD504-2017	Protection screen, comparable with WD504-0517, but lead equivalent of 2.00 mm Pb

MOBILE RADIATION PROTECTIVE SCREENS WD300, WD306

WD300 – Ideal For Special Applications In Interventional Radiology The slightly curved lead acrylic screen has more to offer than just its impressive distortion-free view. The shield stays close to body and has two cut out access points. This means that the free-moving screen can simply be moved along with the body. The openings can be easily covered with the supplied radiation protection panels, thereby creating a screen with solid radiation protection. WD306 - Large Area, Maximum X-Ray Protection The generous lead-acrylic pane provides unobstructed visibility for personnel. In addition to sturdy guide handles for transport (even between different rooms in the clinic) low-friction, free-moving, electroconductive castors make for easy 1. and safe handling. 0 WD306 Article Number Description WD300 Curved lead-acrylic protection screen with side arm openings, 0.50 mm Pb, 1785 x 600 mm (W x H), total height*: 1900 mm, width including protruding base: 820 mm

WD306/1.0/1000	Mobile protection screen, 1.00 mm Pb, height: 1870 mm, width: 1000 mm
	Overall height*: 1970 mm, base: 1370 x 665 mm (W x D)
WD306/1.0/1300	Mobile protection screen, 1.00 mm Pb, height: 1870 mm, width: 1300 mm
	Overall height*: 1970 mm, base: 1670 x 665 mm (W x D)

Special dimensions on request Mobile protective screen WD306

* All overall heights specified include the electroconductive casters/wheels.



LOWER BODY PROTEC	CTIVE SHIELD WD260		те
-		WD260 – Lower Body Protection Shield	TS
	9	This lower body mobile shield is a great solution for situations when a standard table mounted	от
		system cannot achieve the protection needed, or for tables that lack accessory rails. Simply roll the WD260 into position and lock it in place.	GD
		 Overlapping, flexible radiation protection panels with PVC coating 	LE
		Lead equivalent of 0.50 mm PbHeight: 1000 mm	HZA
		 Widths: 600 mm (medium main protection) and 2x 200 mm (per angled side protection) or 1200 mm (straight version) 	MD
		 Two separate removable 480 mm wide upper shields with heights of 170 mm or 250 mm Electroconductive casters/wheels 	UT
WD260	WD260 (straight version, fig. w/o upper shield)	for easy manoeuvrability	WD
Article Number	Description		VH
WD260/100/81/E	Mobile lower body protective shield (0.50 mm Pb) with two rem (heights: 250 mm and 170 mm), a 600 x 1000 mm middle sectio angled sections each side		DGS
WD260/100/120/E	Mobile lower body protection shield (0.50 mm Pb) with two rem	movable upper shields	GR

(heights: 250 mm and 170 mm), but in a straight version with a total width (radiation protection) of 1200 mm at 1000 mm height

RADIATION PROTECTIVE BED SHIELDING WD258



WD258 – Mobile Bed Shielding

The mobile bed shielding is easy to position by the MTRA (medical technical assistant radiology). Especially in neonatal or intensive care, the secondary radiation exposure of patients can be efficiently reduced in this way. A spring support facilitates height adjustment.

- Mobile patient bed-side shielding 900 x 700 mm (W x L)
- Overall height: height adjustable from 1250 to 1720 mm
- Lead equivalent of 0.50 mm Pb

Warning: This product is only designed for patient bed-side radiation protection and should not be used as a mobile radiation shield for interventional radiology or in surgery theatres.

Description

WD258

Mobile bed shielding 900 x 700 mm (W x H), height adjustable from 1250 to 1720 mm, 0.50 mm Pb

Customised versions of the bed-side shielding with different dimensions or 1.00 mm Pb are available upon request. The maximum area of the radiation protection screen is limited by the load capacity of the pneumatic spring!

PROTECTION WINDOWS



Working with innovative, sensitive materials such as lead acrylic or lead glass is our speciality. We have decades of experience and know-how in the production of radiation protection glass as well as specialised solutions.

We bring together spatial requirements, radiation protection and technical safety for you – all under one roof.

Our expertise in this area is at your service.



Web: Windows

We supply modern and functional radiation protection windows, that meet the requirements for use in medical rooms through their modular design. Among the MAVIG radiation protection windows offered below, solutions can be found for all types of construction projects, ensuring simple and easy installation. Extensive preparation and complicated construction can be avoided.



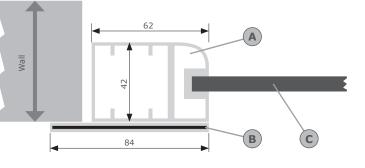




Two-piece, leaded aluminum window* for an installation in concrete, brick, plasterboard (BA13) or wooden inner walls.

Metal frame **(A)** made of aluminum (profile W x D: 62 x 42 mm) plus an outer cover frame **(B)** with inner layer of X-ray protective material in the (lead equivalent value of 2.00 mm Pb, profile W x D: 84 x 5 mm).

The window has a RAL 9003 colour finish (signal white) and includes a X-ray protective lead glass pane **(C)** of highest quality available with a lead equivalent value of 2.00 mm Pb (other lead equivalent values up to max. 4.00 mm Pb upon request).



BC

TS OT GD LE HZA MD UT WD VH DGS

DGS 90 - Detail View/Cutout

Metal Frame	for Wall Openings of	with Lead Glass	Pb Value	Aperture
(nominal size, H x W)	(H × W)	(H × W)		(H × W)
700 x 900 mm	710 x 910 mm	600 x 800 mm	2.00 mm Pb	576 x 776 mm
900 x 1100 mm	910 x 1110 mm	800 x 1000 mm	2.00 mm Pb	776 x 976 mm
900 x 1300 mm	910 x 1310 mm	800 x 1200 mm	2.00 mm Pb	776 x 1176 mm
1100 x 1300 mm	1110 x 1310 mm	1000 x 1200 mm	2.00 mm Pb	976 x 1176 mm
1100 x 1500 mm	1110 x 1510 mm	1000 x 1400 mm	2.00 mm Pb	976 x 1376 mm
1100 x 1700 mm	1110 x 1710 mm	1000 x 1600 mm	2.00 mm Pb	976 x 1576 mm
1100 x 1900 mm	1110 x 1910 mm	1000 x 1800 mm	2.00 mm Pb	976 x 1776 mm
1100 x 2100 mm	1110 x 2110 mm	1000 x 2000 mm	2.00 mm Pb	976 x 1976 mm

Special window sizes / other lead equivalent values up to max. 4.00 mm Pb upon request.

RADIATION PROTECTIVE LEAD GLASS

Lead Glass for Radiation Protection

High-quality, radiation protection lead glass (1.00 - 3.00 mm Pb), in accordance with IEC 61331-2:2014. The Pb values have been measured at 150 kV. Both glass surfaces are ground and polished. The edges of the lead glass are deburred (scrubbed).

Radiation protection lead glass (0.50 mm Pb) only for mammography and analytic devices. The Pb values have been measured at 120 kV. Non-standard sizes, cuts and other lead equivalents available upon request.

pdate ad Glass				<i>Best Price-Performance Ratio</i>		
Format (mm)	0.50 mm Pb Art. No.	1.00 mm Pb Art. No.	1.50 mm Pb Art. No.	2.00 mm Pb Art. No.	2.50 mm Pb Art. No.	3.00 mm Pb Art. No.
400 x 300	GR8405/4030	GR8410/4030	GR8415/4030	GR8420/4030	GR8425/4030	GR8430/4030
400 x 400	GR8405/4040	GR8410/4040	GR8415/4040	GR8420/4040	GR8425/4040	GR8430/4040
500 x 400	GR8405/5040	GR8410/5040	GR8415/5040	GR8420/5040	GR8425/5040	GR8430/5040
600 x 400	GR8405/6040	GR8410/6040	GR8415/6040	GR8420/6040	GR8425/6040	GR8432/6040
700 x 500	GR8405/7050	GR8410/7050	GR8415/7050	GR8420/7050	GR8425/7050	GR8430/7050
800 x 600	GR8405/8060	GR8410/8060	GR8415/8060	GR8420/8060	GR8425/8060	GR8430/8060
1000 x 800	GR8405/10080	-	GR8415/10080	GR8420/10080	GR8425/10080	GR8430/10080
1200 x 800	GR8405/12080	_	GR8415/12080	GR8420/12080	GR8425/12080	GR8430/12080
1200 x 1000	GR8405/120100	_	_	GR8420/120100	GR8425/120100	GR8430/120100
2000 x 1000	GR8405/200100	-	-	GR8420/200100	GR8425/200100	GR8430/200100
Thickness (mm)	5.75 - 6.25	5.2 - 5.8	5.0 - 7.0	7.0 - 9.0	8.5 - 10.5	10.0 - 12.0
Weight (kg/m²)	20	28	35	45	53	61



Mounting kits for installing lead glass panes in doors or wall apertures.

Each mounting kit includes the following parts:

- Four plastic holders in grey (GR844) or black (GR845)
- Four round head wood screws M5x40 DIN96
- Four dowels for wood screws
- Four flat head screws M5 x 16 VA DIN85 (GR844), resp. M5x26 (GR845)

Article Number	Description
GR844	Mounting parts for glass panes up to 1.50 mm Pb resp. maximum 8.5 mm thickness, 4 pieces per set
GR845	Mounting parts for glass panes with a 2.00 mm Pb to 3.50 mm Pb resp. maximum thickness 8.5 mm to 12.0 mm, 4 pieces per set

PROTECTION CURTAINS Leading Technology Is Embodied In The Detail



Guaranteed safety in radiation protection and constant precision of our systems in daily operation is a matter of course for us.

This product promise is backed by the worldwide mechanical components exclusively used for MAVIG radiation protection curtains. Thanks to our development and construction, the high weights of the curtain and the special requirements for radiation protection are implemented in an optimal manner.

At MAVIG we have an experienced team, that is extremely knowledgeable when it comes to radiation protection equipment, system technology and interior design. Our consultants are quick to pick out the best solutions. Our flawless radiation protection planning, good optics and functional system design give you the perfect result you want.

Please provide the following information when ordering:

- Curtain dimensions (total dimensions including rail x complete width / rail length)
- Curtain for ceiling or wall mounting
- Installation inside or outside a window alcove
- If inside the window alcove: alcove height and width
- Distance between wall and window / alcove wall (on the right and left side)
- Height and width of the window (including frame)
- Distance from upper edge of window to ceiling / upper edge of alcove
- Distance from lower edge of window to floor / lower edge of alcove
- Pb value (in mm) of the protection curtain
- Placement of the protection panels: on the right or left side
- Position of the control unit: on the right or left side

The form for a suitable quotation for the curtain VH194NV is available on request.

PROTECTIVE CURTAIN VH194NV Our curtains and blinds are individually tailored and manufactured to fit your exact requirements. Please take particular care during the design and planning phase. In order to give an exact cost, we require the following information: **Pb value:** 0.50 mm Pb, 1.00 mm Pb, 1.50 mm Pb, or 2.00 mm Pb Height: the exact height to be covered Please consider an appropriate overlap area at the top and bottom for proper radiation protection. Width: the exact width that should be covered Please consider an appropriate overlap area in your calculation on both sides to ensure adequate radiation protection of the area. For any questions or additional information required, please feel free to contact one of our specialists to further assist you. Description

Article Number

VH194NV

Rail-guided radiation protection curtain. The 127 mm wide individual radiation protection panels made of natural lead rubber have an easy to clean outer PU coating. Available Pb values: 0.50 mm Pb, 1.00 mm Pb, 1.50 mm Pb, or 2.00 mm Pb





Nordic & Baltic countries MAVIG Nordic

Stockholm Sweden

Phone +46 (0) 722 25 25 68 E-mail larsson@mavig.com

South-East Europe MAVIG South-East Eur

Ljubljana Slovenia

Phone +386 (40) 6 33 900 E-mail dejak@mavig.com

MAVIG GmbH

Stahlgruberring 5 81829 Munich

81803 Munich Germany

GLOBAL MAVIG LOCATIONS

Benelux, GB, Ireland MAVIG B.V.

Mercuriusweg 86 2516AW The Hague The Netherlands

 Phone
 +31 (0) 70 33 11 688

 Mobile
 +31 (0) 61 595 43 48

 E-mail
 simmonds@mavig.nl

Phone Fax E-mail

+49 (0) 89 420 96 0 +49 (0) 89 420 96 200 info@mavig.com

France MAVIG France SA

66, Ave. des Champs Elysées F-75008 Paris France

Phone +33 (0)1 30 59 46 23 Fax +33 (0)1 30 59 46 23 E-mail info@mavig.fr

USA & Canada

25 Hytec Circle Rochester, NY 14606 USA

Phone

Fax E-mail

Ti-Ba Enterprises, INC.

+1 585 247 1212

+1 585 247 1395

mavigusteam@mavig.com

FOREIGN OFFICES

Middle East & North Africa Mena Medical Development

Ashrafieh – Adlieh Square – Alfaras St. - Alboustany Building, 5th floor Beirut Lebanon

Phone +961 14 23 499 Fax +961 14 26 499 E-mail mavig@mena-md.com

Russian Federation AO Sante Medical Systems

Novodmitrovskaya 2, Bld.1 127015 Moscow Russia

Phone +7 499 551 55 73/75 E-mail info@sante.ru

www.mavig.com